

LABOUR GAZETTE

Started in 1921, the Labour Gazette, issued monthly, is a journal for the use of all interested in obtaining prompt and accurate information on matters specially affecting labour in India and abroad. It contains statistical and other information on consumer price index numbers for working class, industrial disputes, industrial relations, cases under labour laws, labour legislation, etc. Special articles on labour etc., are published from time to time.

Annual subscription for the year Sept. 1980—Aug. 1981 is being accepted at Rs. 12.

All amounts are payable in advance in Bombay, in full, either by M.O. or Cheques/Drafts drawn on Bombay Banks.

ALL CORRESPONDENCE AND REMITTANCES SHOULD BE ADDRESSED TO:

The Commissioner of Labour, "Commerce Centre", Tardeo, Bombay 400 034: WB (India). Tel. No. 393651

LABOUR GAZETTE

Advertisement Rates

9 141	Full	Page	Half Page		
Position	Per one insertion	Per twelve insertions	Per one insertion	Per twelve insertions	
	LL	P.	Rs. P.	Rs. P.	
Inside page	50-00	540 00	30.00	324-00	
2nd Cover	65-00	702-00	•	•	
3rd Cover	50 00	648 · 00	•	•	
4th Cover	75.00	810-00	•	•	

*Advertisements for 1, is the 2nd, 3rd and 4th covers are not accepted.

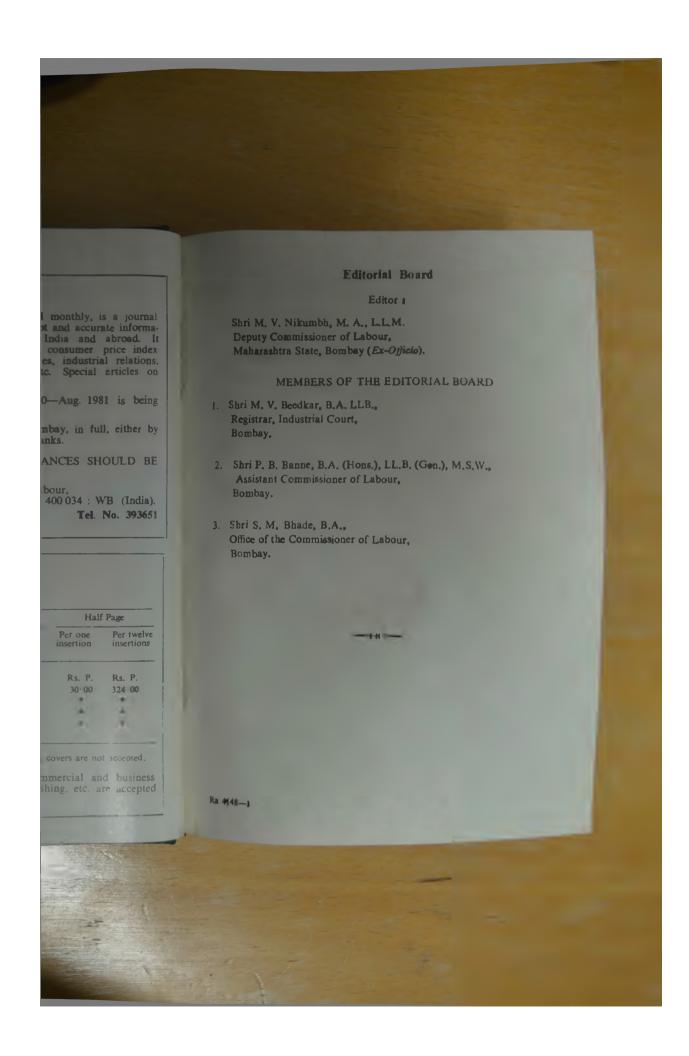
Advertisements, which are restricted to commercial and business products and services, banking, printing, publishing, etc. are accepted direct or through recognised advertising agents.

Shri M. V. Niku Deputy Commis Maharashtra St

MEM

- 1. Shri M. V. Beedl Registrar, Indus Bombay.
- 2. Shri P. B. Bann Assistant Com Bombay.
- 3. Shri S. M. Bhad Office of the Con Bombay.

Ra 4148-1





The Labour Gazette is a journal for the use of all interested in obtaining prompt and accurate information on matters specially affecting labour

Vol. LX	MARCH	1981			[N	0.7
	CONTE	NTS				
THE MONTH IN BRIE	er—				P	AGES
CURRENT NOTES-						585
Labour Laws will be A	mended for Harmony					586
Concept of Workers Pa	rticipation in Public Sect	or				586
Company-Managed Pr		ed			٠.	587
CMS Told To Enforce						589
President Reddy Appe				= -		589
Higher Wages For U. F		•			• •	590
Labour Laws Being A					• •	591
U. P. Farm Labour V					• •	592
ESI To Cover 3 Lakh N	tore workers					592
ARTICLES, REPORTS	, ENQUIRIES, ETC.					
Workers participation i	n Management					594
LABOUR LEGISLATION	NC					
MAHARASHTRA E	EMPLOYMENT GUA	RANTEE	AMENDM	ENT) ACT	r, 1980	598
GIST OF IMPORTANT	NOTIFICATIONS U	NDER LA	BOUR LA	ws:		600
ANNUAL REPORT OF THE WORKING CLA YEAR 1980.	OF THE CONSUMER SS FOR THE STATE	R PRICE E OF MA	INDEX N	UMBERS TRA FOR	FOR THE	602
CONSUMER PRICE MAHARASHTRA STA		RS FOR	WORKI	NG CLAS	SS IN	
1 Bombay						611
2 Solapur 3 Nagpur	•				• •	620 628
4 Aurangabad	•					637
5 Nanded						648
6 Jalgaon 7 Pune						660 672
STATEMENT SHOWI WORKING CLASS B						
ALL INDIA AVER		PRICE	INDEX 1	NUMBERS	FOR	665
LABOUR INTELLIG	GENCE:-					
Industrial Relations	in Maharashtra					686
Industrial Disputes in						689
Benefits under the Em	ployees State Insurance	Scheme				69
Ra 4148—1a						

The Month in Brief

Labour Legislation

Maharashtra Employment Guarantee (Amendment) Act, 1980

Consumer Price Index Number for Working Class

The Bombay, Solapur and Nagpur Consumer Price Index Numbers for Working Class for the month of January, 1981, with average prices for the year ended December, 1960, equal to 100 were 409, 435 and 411 respectively. The Pune, Jalgaon, Nanded and Aurangabad Consumer Price Index Numbers for working Class for the month of January, 1981 with the average prices for the year ended December, 1961, equal to 100 were 394, 414, 473 and 447, respectively.

All India Average Consumer Price Index Numbers for Industrial Workers

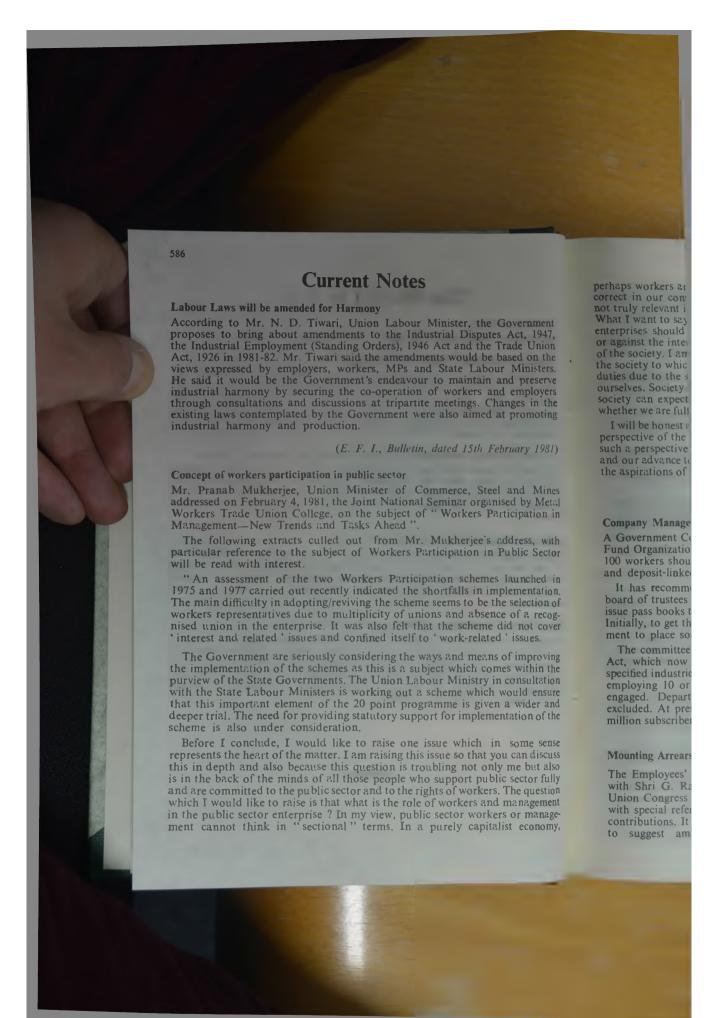
All India Average Consumer Price Index Number for Industrial Workers (General) on Base 1960—100 for January, 1981 was 411 as compared to 408 in December 1980. The Index Number for January 1981 on base 1949—100 derived from 1960 based Index worked out to 500 as against 496 for December 1980.

Industrial Disputes in Maharashtra State

During December 1980 there were 34 disputes involving 5,864 workmen and a time loss of 71,563 working days as compared to 31 disputes in November 1980, involving 15,904 workmen and a time loss 42,004 mandays. Further particulars of Industrial Disputes are given at pages and of this issue.

Benefits under the Employees State Insurance Scheme

During the month of January, 1981, 19,563 Insured persons received Rs. 39,77,108.00 cash benefits due to Employment injuries. This includes 5,273 persons who were in receipts of pensions for permanent disablement and 1,994 persons who were in receipt of Dependent Benefit as dependants of deceased Insured persons during the month 12,765 accidents were reported as against 12,811 during the preceding month.



Minister, the Government strial Disputes Act, 1947, Act and the Trade Union nts would be based on the State Labour Ministers, to maintain and preserve of workers and employers meetings. Changes in the also aimed at promoting

lated 15th February 1981)

merce, Steel and Mines minar organised by Metal Workers Participation in

sukherjee's address, with cipation in Public Sector

ion schemes launched in rtfalls in implementation, tems to be the selection of and absence of a recoghe scheme did not cover work-related 'issues.

and means of improving t which comes within the Ministry in consultation eme which would ensure ime is given a wider and for implementation of the

e which in some sense re so that you can discuss ing not only me but also apport public sector fully of workers. The question workers and management actor workers or managerely capitalist economy, perhaps workers are right in thinking in terms of "we" and "they" but is it correct in our context? One could argue that thinking in such categories is not truly relevant in our economy and in fact can become counter productive. What I want to say is that the concept of workers participation in public sector enterprises should not turn into a "compact" against the society's interest or against the interest of the country as whole. Every one of us is the product of the society. I am not merely a worker or a manager. I am an integral part of the society to which I belong. So naturally I cannot forget my obligations and duties due to the society. What we are today is not the exclusive creation of ourselves. Society had made a valuable contribution in building me up. So the society can expect a reasonable return from us. We are to address ourselves whether we are fulfilling our obligations to society by doing our best.

I will be honest and say that I do not know how to infuse this into the political perspective of the union of the workers but I do know that an achievement of such a perspective is an essential ingredient to safeguard our country's interest and our advance towards modernisation and building up of a society that meets the aspirations of all the sections of it."

(E. F. J. Bulletin, dated 15th February 1981)

Company Managed Provident Funds Suggested

A Government Committee to review the working of the Employee's Provident Fund Organization has suggested that all establishments employing more than 100 workers should be allowed to manage the provident fund, family pension and deposit-linked insurance schemes for employees.

It has recommended that such establishments should each set up its own board of trustees which should meet once a month, keep the various accounts, issue pass books to the subscribers and dispose of loan applications from them. Initially, to get the establishments to start operations, it has urged the Government to place some funds at their disposal.

The committee has also recommended that the Employees' Provident Fund Act, which now applied to establishments employing 20 or more people in specified industries, should be immediately extended to cover all establishments employing 10 or more people, regardless of the industry in which they are engaged. Departmental undertakings and establishments continue to be excluded. At present 197 industries and classes of establishments with 10.46 million subscribers are covered by the Act.

Mounting Arrears

The Employees' Provident Fund Review Committee was set up in April last with Shri G. Ramanujam, General Secretary of the Indian National Trade Union Congress as Chairman, to review the working of the EPF organization with special reference to the problems of mounting arrears of provident fund contributions. It was also expected to review the working of the schemes and to suggest amendments in the Act and the schemes.

The report of the eight member official Committee, which included a representative of the Bengal Chambers of Commerce and Industry, and senior officials of Finance, Labour, Industry and Commerce Ministers, was unanimous and was submitted to the Government on January 28.

Shri Ramanujam handed over this 150 page report to the Union Planning and Labour Minister, Shri Narayan Dutt Tiwari when he called upon him for the submission of the report.

The report suggests among other things broad-basing the benefits acruing rom the fund, greater autonomy to the provident fund organisation in sanctioning loans to the employees and making its working more efficient.

Shri Tiwari is understood to have assured Shri Ramanujam that he would see to it that the recommendations of the committee were implemented within the next six months.

Shri Ramanujam told the Minister that he personally, would have preferred conferring on the workers the right to prosecute defaulting employers so that the funds were not misappropriated or defaulted. But, his other colleagues were not in agreement with this suggestion.

According to EPF authorities the total provident fund arrears amounted to Rs. 57.42 crores at the end of March last year. This included provident fund arrears of Rs. 25.35 crores from exempted establishments and Rs. 14.13 crores from exempted units, Rs. 1.55 crores on account of family pension fund, Rs. 1.15 crores due to Employees' Deposit-Linked Insurance and damages totalling Rs. 1.50 crores.

Interest Rate Low

The committee has suggested that in view of complaints that the rate of interest paid to subscribers is too low and unrelated to the rate allowed by banks and public-sector undertakings on long term deposits, it has asked the Government to ensure that the rate of interest given to subscribers, is a reasonable return taking into the erosion in the value of the rupee on the one hand and the rate of interest on investments in long-term deposits with banks and public-sector undertakings on the other. Also, it has suggested interest be paid on monthly opening balances to the subscribers.

Suggesting reorganization of the Central Board of Trustees, the committee, has said that besides the chairman and a vice-chairman the board should consist of an equal number of representatives of the Government, employers and workers

Noting that the bulk of the provident fund arrears of the textile industry (Rs. 11.23 crores) related to mills taken over by the National Textile Corporation, the committee has, among several other re-commendations, suggested that when the Government takes over a sick unit ft should also take over the pre-nationalization liability on account of provident fund and other dues of the workers.

(Indian Worker, dated 2nd February 1981)

CMs Told To Enforce
Union Labour Minister
see that the new
mendations without
In a leter to the Chief
that some of the establ
they might delay imp

"As enforcement is forc, request you to accepted by the Govern

Shri Tiwari said the the services of their

He noted that some decision to implement

However, others, inc their decision, he add

Shri Tiwari pointed Working Journalists establishments were el orders.

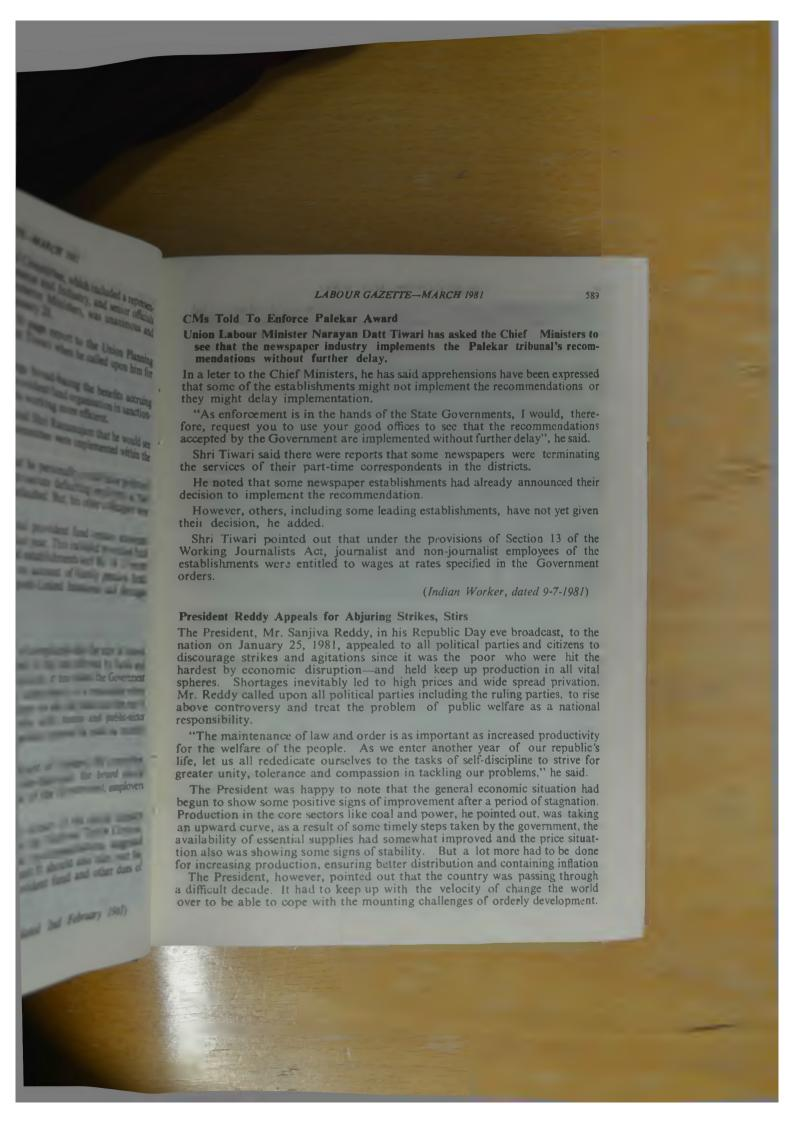
President Reddy Appe

The President, Mr. Sai nation on January 25, discourage strikes and hardest by economic spheres. Shortages in Mr. Reddy called upor above controversy and responsibility.

"The maintenance of for the welfare of the life, let us all rededica greater unity, tolerance

The President was hegun to show some po Production in the core an upward curve, as a ravailability of essential tion also was showing s for increasing production

The President, however a difficult decade. It has over to be able to cope



The task of combining economic growth with social justice could not be tackled by the government without the unstinted co-operation of all sections of the people. The living standards of the people, whether in towns or villages, could not be improved without increased agricultural and industrial production.

However, he said, it was sad to see that even employees with four figure incomes resorting to strikes to hold the country to ransom and compel the government to concede their demands with threats of further dislocation.

The President called upon the political parties not to encourage industrial unrest and impede production at a time when the country was faced with many difficult problems. "They must make this positive contribution to the economic recovery of the country by pledging their full co-operation. The organised labour, too, must play its part with people in the higher income groups eschewing strikes as a first step towards better industrial relations." India, he said, was going through what one might call the churning process out of which it was bound to emerge stronger with greater faith in its future.

We have yet to learn the hard way that reconciliation is more constructive than recrimination. The country has the capacity to opt for creative alternatives to some of the legacies of the past."

The President said the country would have to put greater content into freedom to make it more meaningful for the majority of the people living below the poverty line. The real challenge today for a developing country like India was now to combine economic growth with social justice.

(E. F. I. Bulletin, dated 1st February 1981)

Higher Wages For U. P. Khandsari Workers

The U. P. Government has revised the rates of minimum wages for the workers engaged in the khandsari industry.

In a notification issued by the Government on February 2, the minimum wage for adult unskilled workers has been fixed at Rs. 260 a month or Rs. 10 a day while the semi-skilled workers will get Rs. 299 a month or Rs. 11.50 a day.

Minimum wage of skilled worker has been fixed at Rs. 351 a month or Rs. 33.50 a day. Grade I employee will be paid Rs. 360 a month while Grade II employee will get Rs. 300 a month.

While the daily rate of wages shall not be less than one/twenty six of the corresponding monthly rate, the hourly rate shall not be less than one-sixth of the daily rate.

According to the notification, the time rate wage payable adolescents and children will not be less than three-fourth and two-third respectively of the time rate applicable to an employee.

Meanwhile, Shri Bhanu Pratap Singh, Minister for Cane Development, Sugar Industry and Excise, said at a public meeting at Satnavet in Ghaziabad district on February 1 that the Government would not allow exploitation of the farmers and the people.

If more than 10 per cer against a mill-owner and it take over the mill, the M

Friendship between the to India and the world over.

The AUCCTU has w further success in their not

To Check Lock-Outs, Strike LABOUR LAWS BEING

The ensuing budget session of amendments to a number Industrial Disputes Act, the Provident and Miscellaneous Plantation Labour Bill.

The amendments, it is spections made by the state lab included the widening of the streamlining of the procedure of wages to all workers in

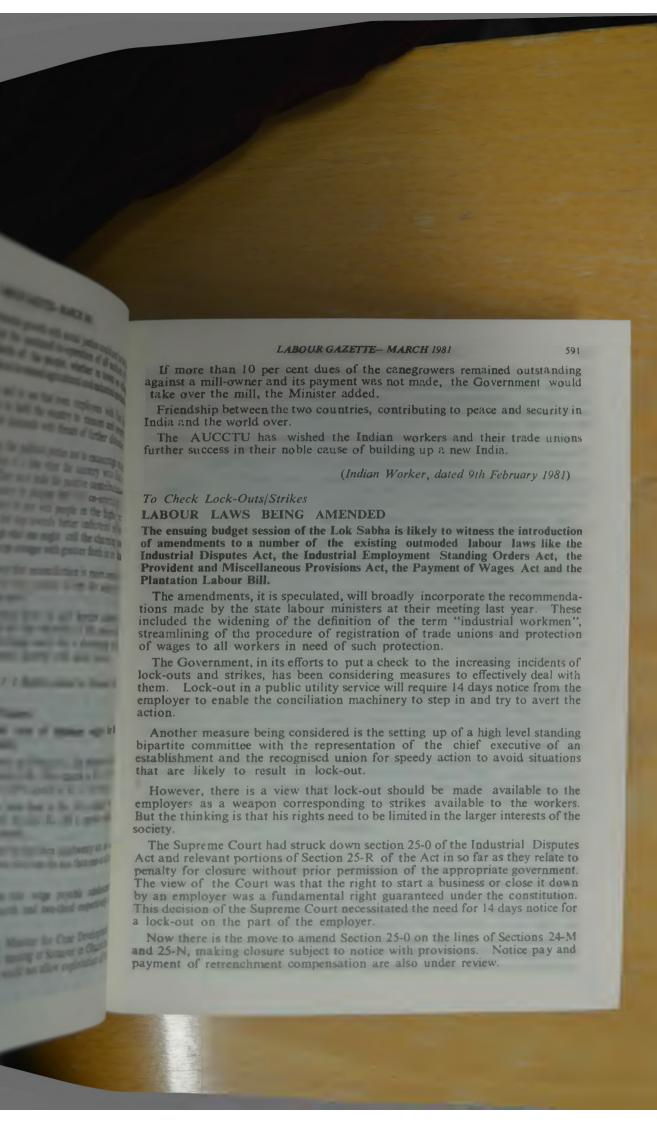
The Government, in its efflock-outs and strikes, has b them. Lock-out in a public employer to enable the conc action.

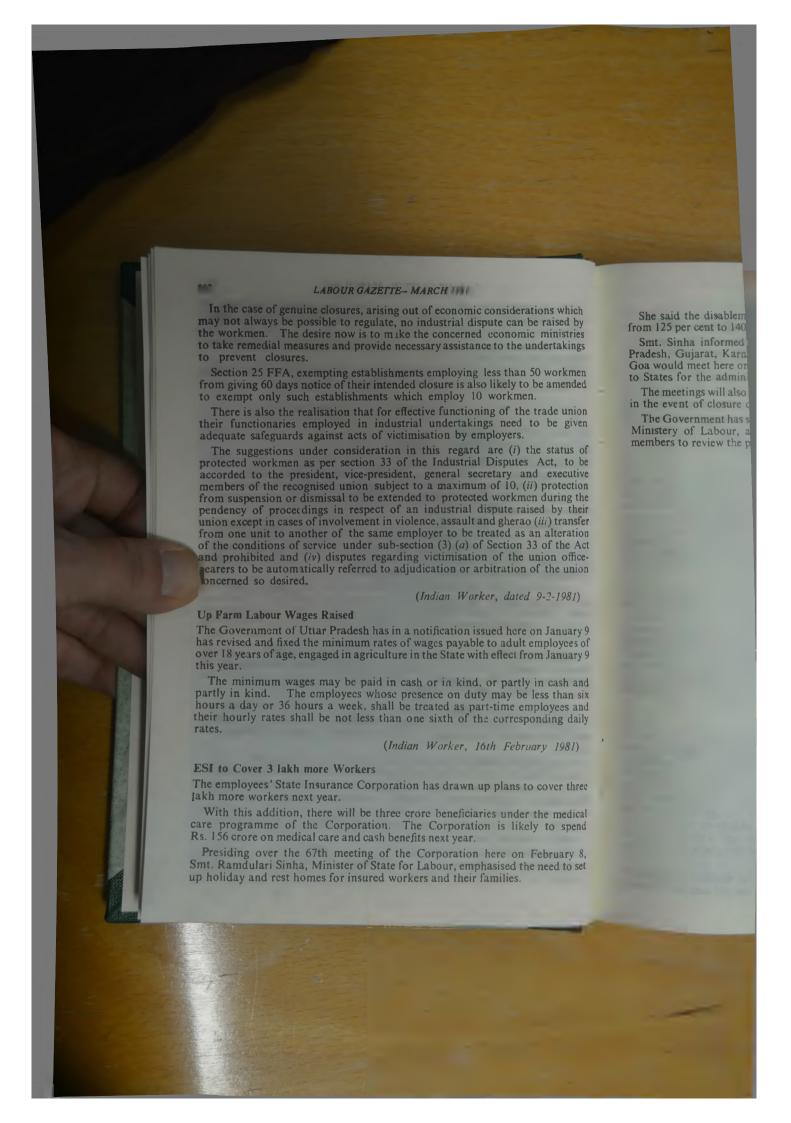
Another measure being cobipartite committee with the establishment and the recognithat are likely to result in

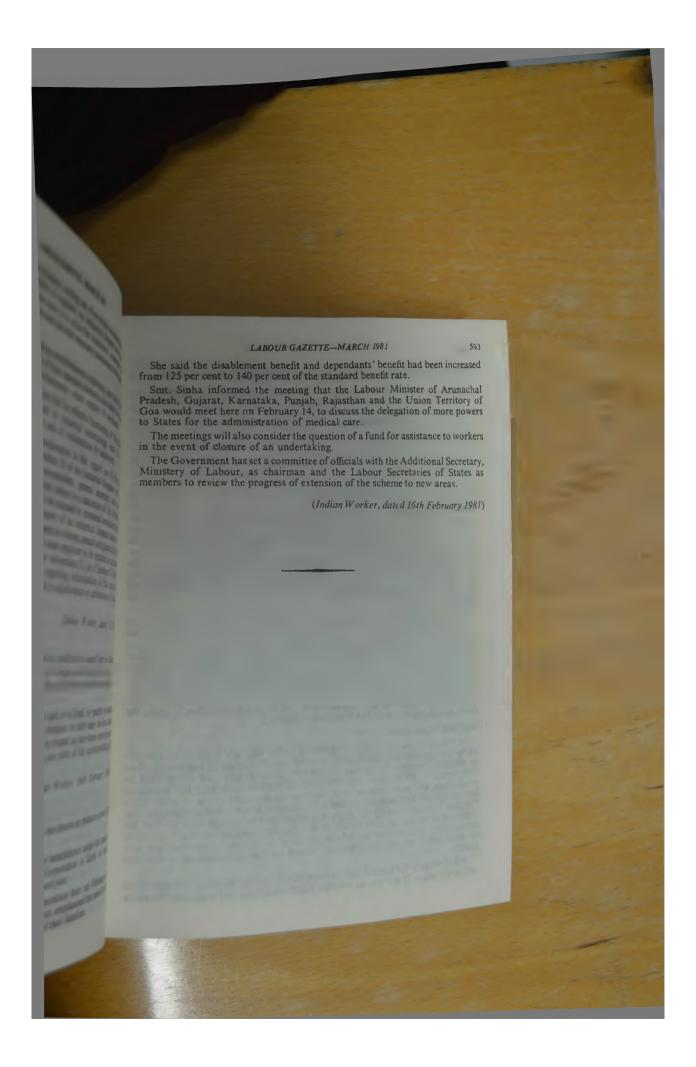
However, there is a view employers as a weapon cor But the thinking is that his risociety.

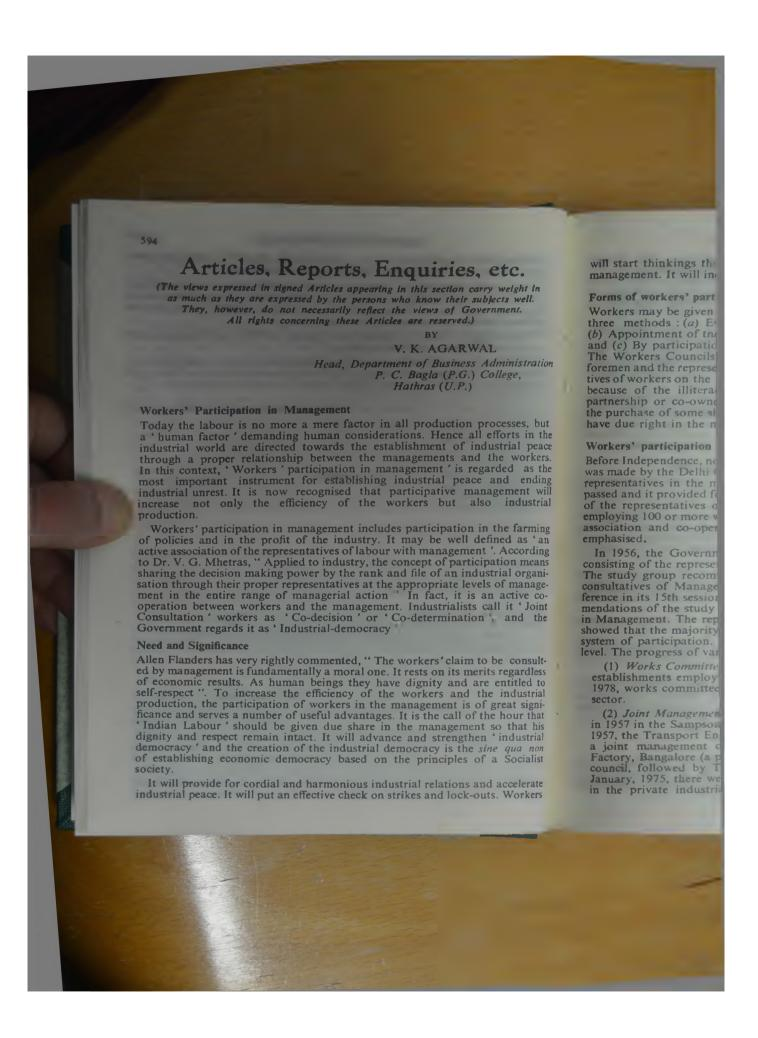
The Supreme Court had st. Act and relevant portions of penalty for closure without. The view of the Court was by an employer was a fund. This decision of the Supreme a lock-out on the part of t.

Now there is the move to and 25-N, making closure su payment of retrenchment co









- (3) Workers' representatives on the Board of Directors.—The Central Government has introduced a scheme for the appointment of workers' representatives on the boards of management (or directors) of a few public sector undertakings on a trial basis. As a beginning, a worker-director was appointed in the Hindustan Antibiotics Ltd., Pimpri and also in the nationalised banks,
- (4) Joint Councils and Shop Councils.—On October 31, 1975, the Government introduced a scheme for 'workers' participation in the Industry' at the shop-floor and plant-levels. The scheme envisaged setting up of 'shop councils' and 'joint councils' in the manufacturing and mining industries, whether in the public, private or co-operative sectors employing 500 or more workers.

According to the latest available figures, the scheme has been implemented in 545 undertakings of the Central Government, 167 undertakings of the State Governments, 99 units of co-operative sector and 1,132 units of the private sector. Besides in the industrial policy statement, announced in July 1980, the Government has emphasised to revive the tripartite labour conference.

Difficulties in the Way of Workers Participation and Suggestions

This system is always opposed by employers. It is argued that this system will discourage the private sector, and private industrialists would hesitate in investing their money and establishing new industries. Illiteracy, orthodoxy, conservatism and inefficiency of Indian labour is also a great problem in the way of participation. Multiplicity of trade unions also cause great difficulty in the implementation and working of the scheme because of diversification of interests and non-co-operation of various trade unions. For the success of the scheme, the following suggestions may be offered:—

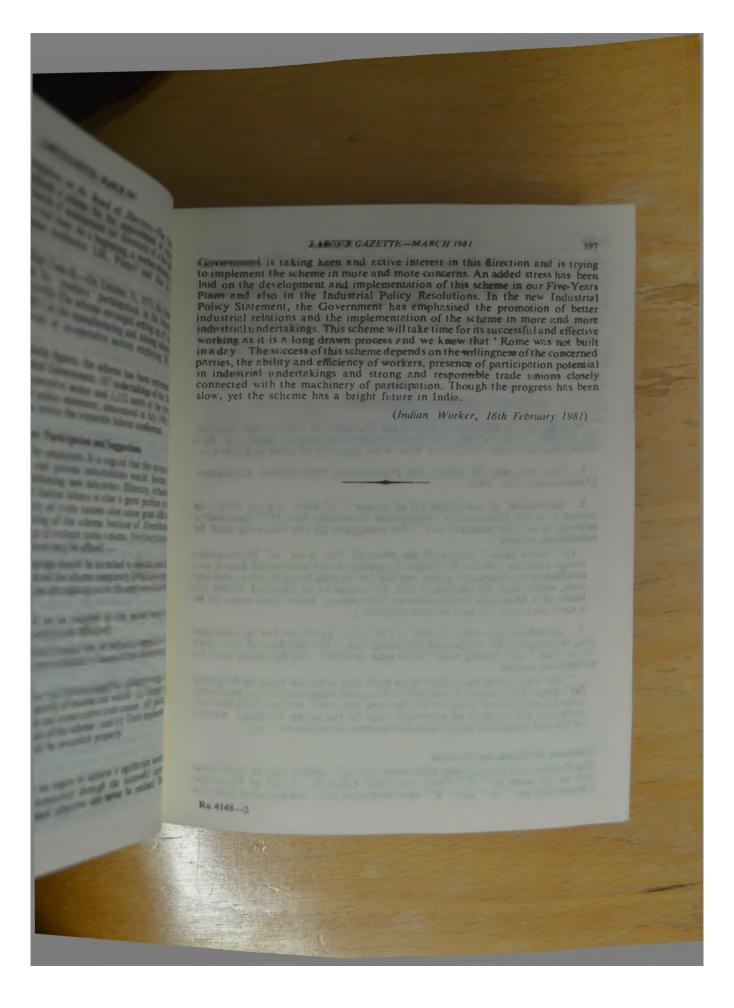
- (1) A mass educational campaign should be launched to educate both the parties so that they may understand the scheme completely. It will also charge their outlook and will teach them that fighting is not the only way of solving problems.
- (2) The public sector should set an example for the private sector by implementing the scheme successfully and effectively.
- (3) Some workers' representatives should also be technical experts so that they may participate with employers in technical, financial and administrative matters.
- (4) Some other suggestions are: (a) Encouraging the collective bargaining system, (b) Minimising the disparity of income and wealth; (c) Encouraging the development of responsible and constructive trade unions; (d) placing more emphasis on the practical side of the scheme; and (e) Units implementing the scheme successfully should be rewarded properly.

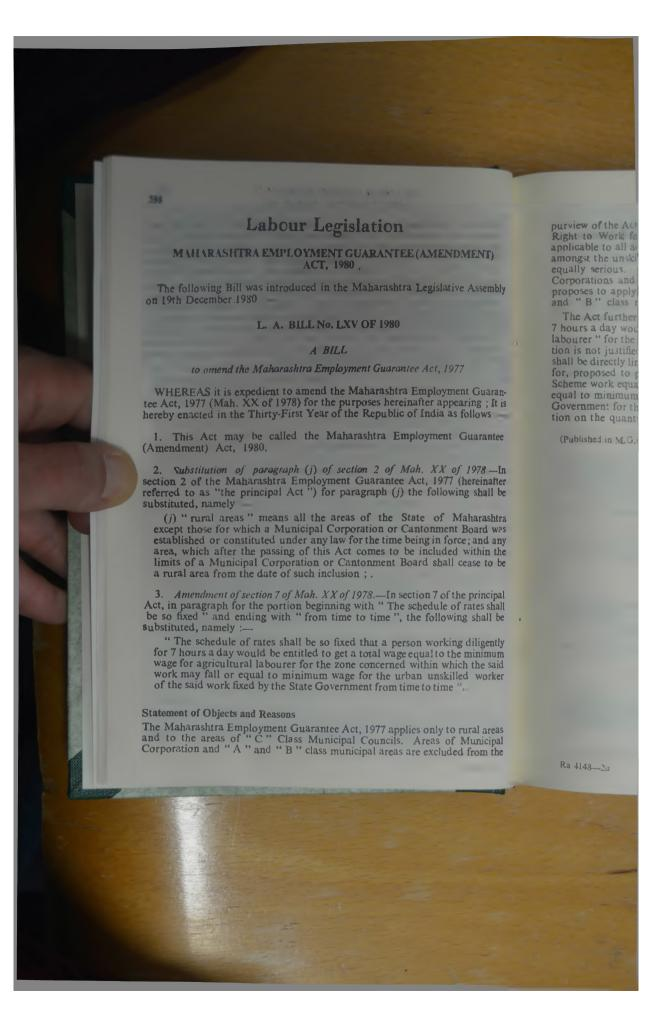
Epilogue

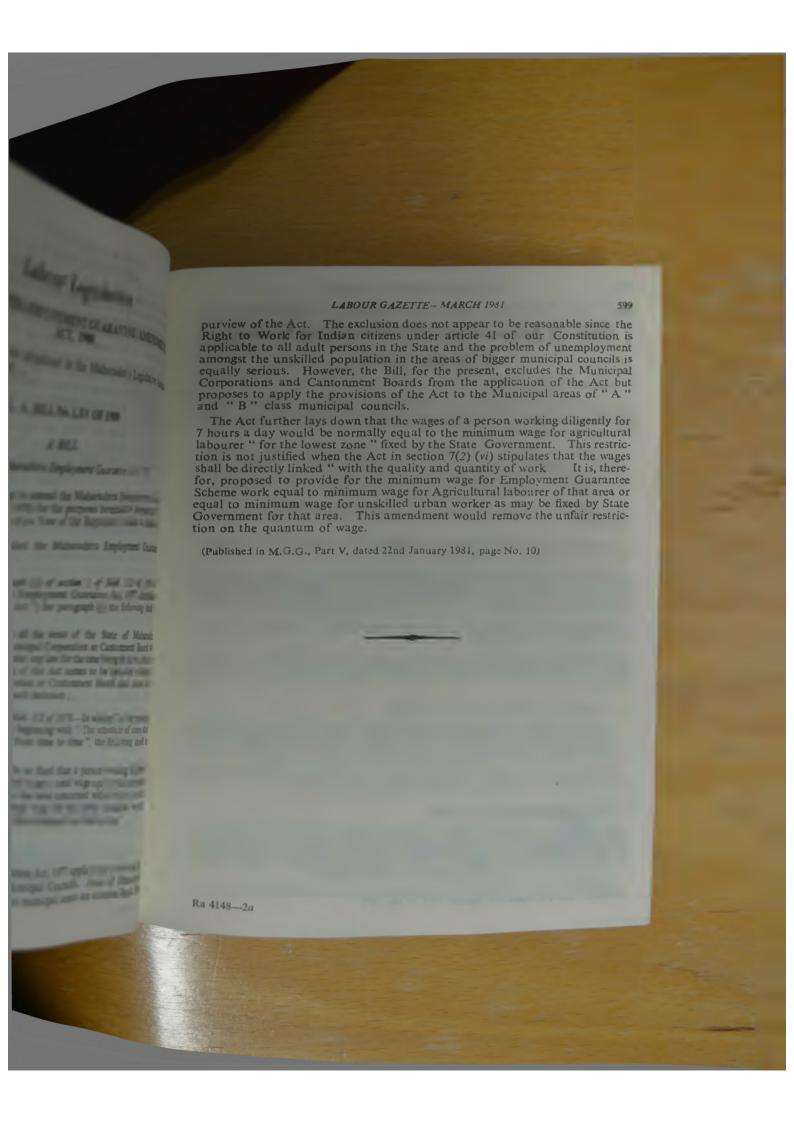
Ours is a developing economy and we aspire to achieve a egalitarian society and without achieving industrial democracy through the successful implementation of the scheme the cherished objective can never be realised. The

Government is tak to implement the sa laid on the develop Plans and also in Policy Statement, industrial relations industrial undertak working as it is a lina. The succe parties, the ability in industrial under connected with the slow, yet the schen

Ku alex-









Labour Legislation

MAHARASHTRA EMPLOYMENT GUARANTEE (AMENDMENT) ACT, 1980

The following Bill was introduced in the Maharashtra Legislative Assembly on 19th December 1980:—

L. A. BILL No. LXV OF 1980

A BILL

to amend the Maharashtra Employment Guarantee Act, 1977

WHEREAS it is expedient to amend the Maharashtra Employment Guarantee Act, 1977 (Mah. XX of 1978) for the purposes hereinafter appearing; It is hereby enacted in the Thirty-First Year of the Republic of India as follows:

- 1. This Act may be called the Maharashtra Employment Guarante (Amendment) Act, 1980.
- 2. Substitution of paragraph (j) of section 2 of Mah. XX of 1978.—In section 2 of the Maharashtra Employment Guarantee Act, 1977 (hereinafter referred to as "the principal Act") for paragraph (j) the following shall be substituted, namely
 - (j) "rural areas" means all the areas of the State of Maharashtra except those for which a Municipal Corporation or Cantonment Board was established or constituted under any law for the time being in force; and any area, which after the passing of this Act comes to be included within the limits of a Municipal Corporation or Cantonment Board shall cease to be a rural area from the date of such inclusion;
- 3. Amendment of section 7 of Mah. XX of 1978.—In section 7 of the principal Act, in paragraph for the portion beginning with "The schedule of rates shall be so fixed" and ending with "from time to time", the following shall be substituted, namely:—
 - "The schedule of rates shall be so fixed that a person working diligently for 7 hours a day would be entitled to get a total wage equal to the minimum wage for agricultural labourer for the zone concerned within which the said work may fall or equal to minimum wage for the urban unskilled worker of the said work fixed by the State Government from time to time".

Statement of Objects and Reasons

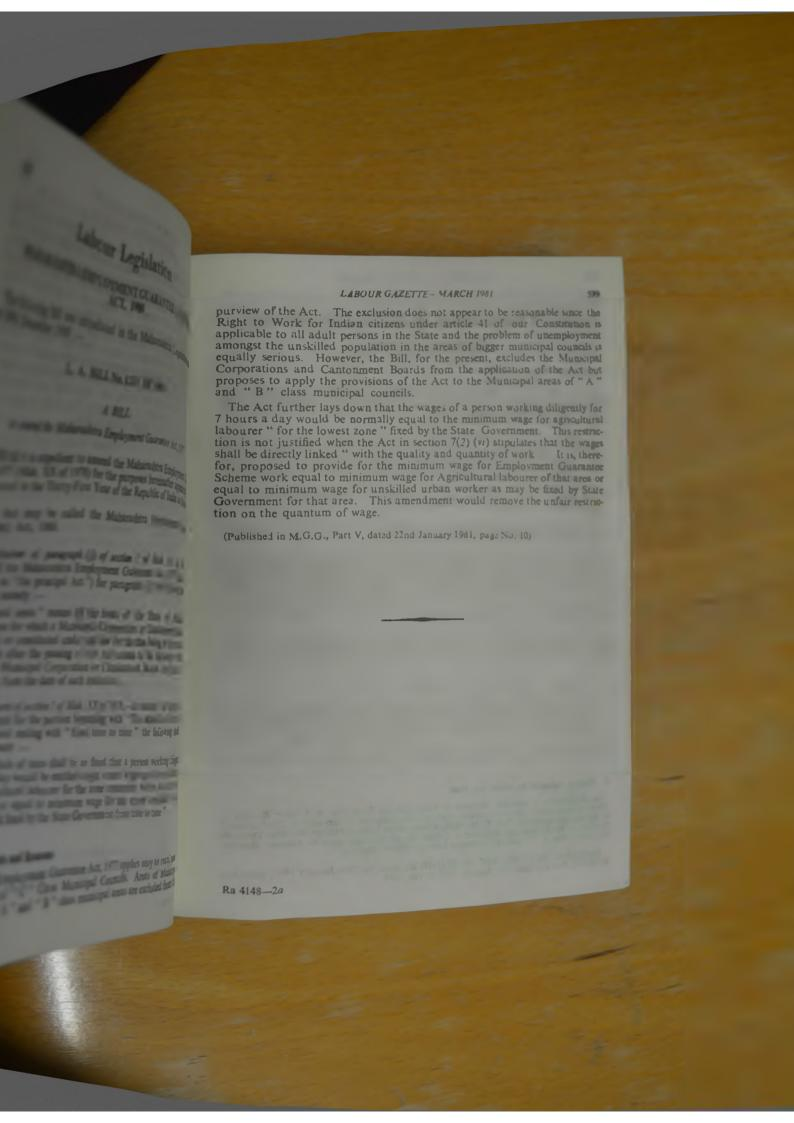
The Maharashtra Employment Guarantee Act, 1977 applies only to rural areas and to the areas of "C" Class Municipal Councils. Areas of Municipal Corporation and "A" and "B" class municipal areas are excluded from the

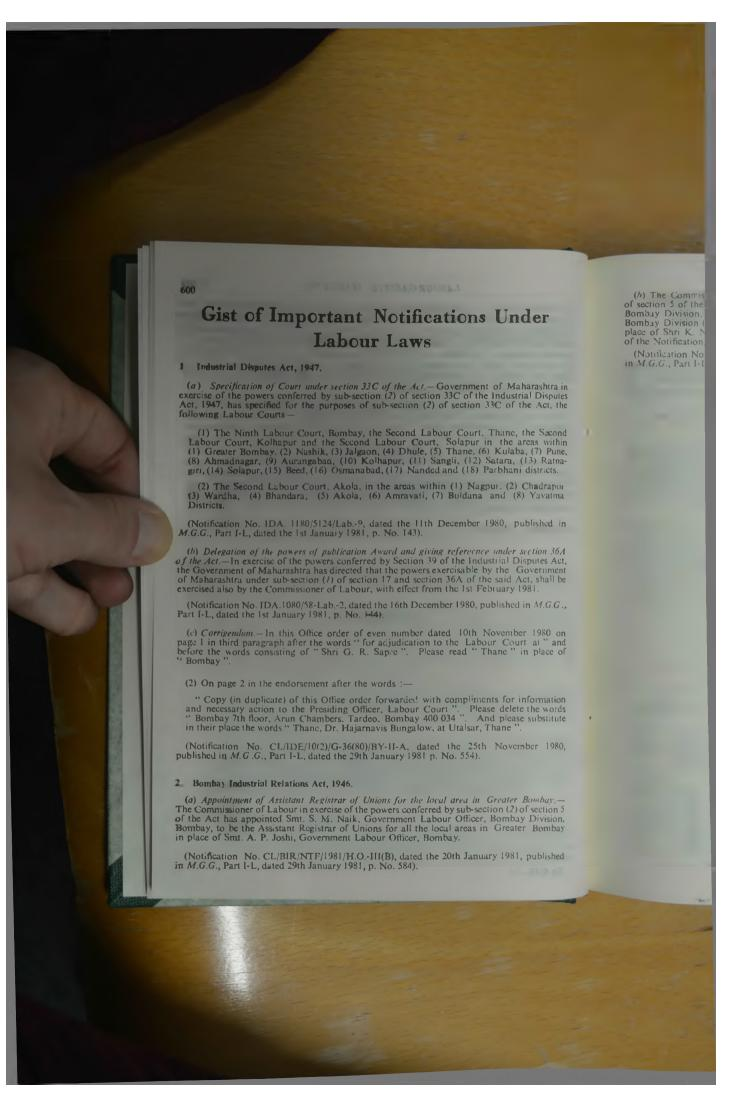
purview of the Act. The ex Right to Work for Indian applicable to all adult perso amongst the unskilled popu equally serious. However, Corporations and Cantonm proposes to apply the provi and "B" class municipal

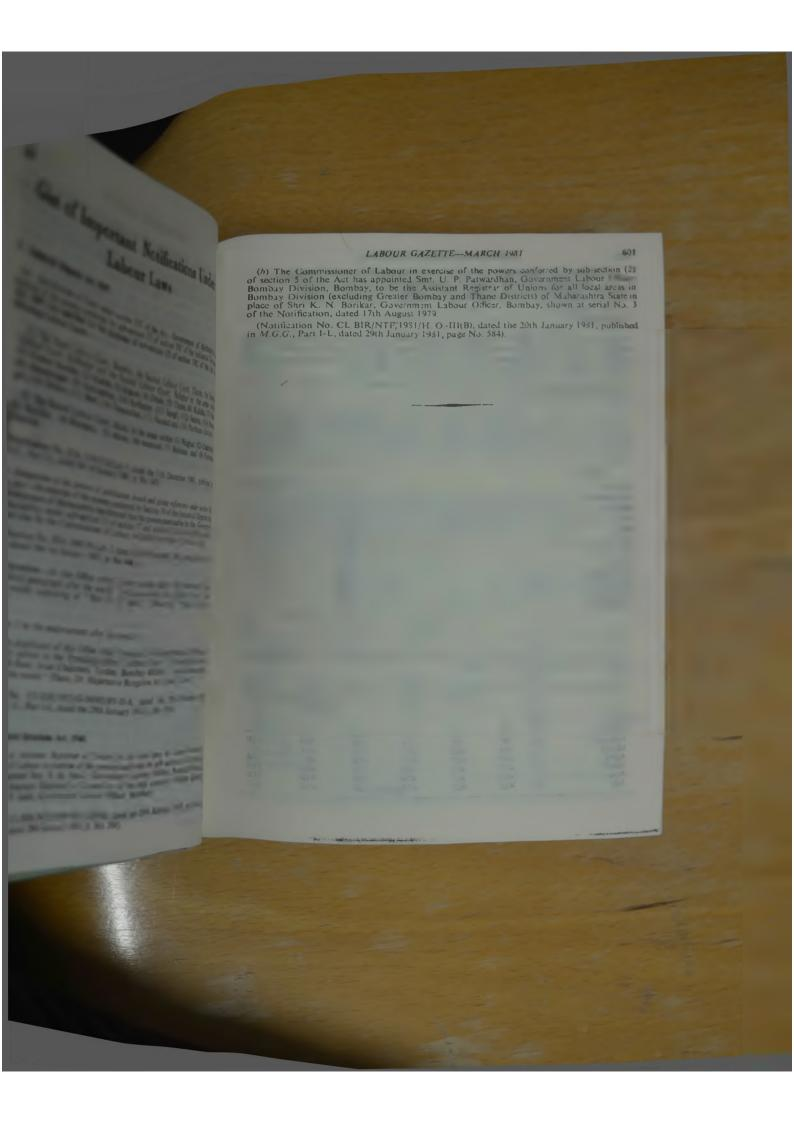
The Act further lays dow, 7 hours a day would be nor labourer "for the lowest zostion is not justified when the shall be directly linked "wit for, proposed to provide for Scheme work equal to minimequal to minimum wage for Government for that areation on the quantum of wa

(Published in Part V,

Ra 4148-2a







ANNUAL REPORT OF THE CONSUMER PRICE INDEX NUMBERS FOR THE WORKING CLASS FOR THE STATE OF MAHARASHTRA FOR THE YEAR, 1980

BOMBAY

The Consumer Price Index Number for Working Class (New Series) for the Bombay Centre varied between 373 to 408 during the year under review. The average of the index numbers for the whole year came to 390 which was about 3.9 times higher than that of base period (1960 = 100).

The following table gives the monthly Consumer Price Index Number (New Series) during the year 1980.

	N	Ionth and Year		Consumer Price Index Number	Variation in points as compared to previous Months.
1980					
January				 376	+1
February				 373	3
March				 375	÷2
April				 381	 6
May				 385	 +4
June				 389	1-4
July				 399	+10
August				 396	-3
September				 391	— 5
October				 400	4.9
November				402	+2
December				 408	+6
			Average	390	

The following table shows the groupwise index numbers for the Bombay centre for each month of the year:—

Month and Year		Food	Pan, Supari tobacco etc.			Clothing, Bedding and Footwear.	Misce-
1980						a area	
January		403	388	471	158	399	306
February		397	392	471	158	399	310
March		399	400	473	158	401	311
April		407	407	473	158	405	314
May		412	431	473	158	408	315
June		418	427	474	158	410	318
July		432	427	477	158	414	322

LABOUR GAZETTE-M

Month and Year	Food	Pan, Supari tobacco etc.	Fu
Augus: Soptember	428 418	414 408	
October November	432	408 430	
December	440	446	
Average	418	415	

The average of the index numbers was hi the food, the pan, supari, tobacco etc. grou light group by about 4.8 times, the clothin about 4.1 times, the miscellaneous group by about 1.6 times.

SOLAPUR

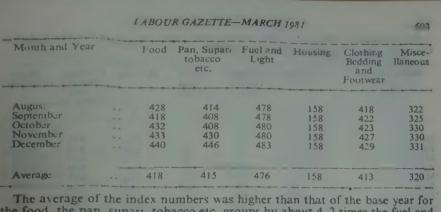
The Consumer Price Index Number for Solapur Centre varied between 381 to 422 average of the Index Numbers for the whole 4 times higher than that of base period (

The following table gives the monthly (Now Series) during the year 1980.

Month and Year

1980		
January		
February		
March		
April		
May		
June		
July		
August		
September		
October		
November	• •	
December		

Average



The average of the index numbers was higher than that of the base year for the food, the pan, supari, tobacco etc. groups by about 4.2 times the fuel and light group by about 4.8 times, the clothing, bedding and footwear groups by about 4.1 times, the miscellaneous group by about 3.2 times and housing by about 1.6 times.

SOLAPUR

The Consumer Price Index Number for Working Class (New Series) for the Solapur Centre varied between 381 to 422 during the year under review. The average of the Index Numbers for the whole year came to 397 which was about 4 times higher than that of base period (1960=100).

The following table gives the monthly Consumer Price Index Numbers (New Series) during the year 1980.

	Month and	Year	Price Index Number	points as compared to previous months.	
1980					
January				384	— 3
February				381	— 3
March				383	+ 2
April				381	2
May				384	+ 3
June				389	+ 5
July				401	+12
August				403	+ 2
September				407	+ 4
October				408	+ 1
November				419	+11
December				422	+ 3
	Av	erage		397	

4.7 times, the clothing, bedding and footwear 4.4 times, the miscallaneous group 3.2 times and for housing by about 2.1 times. NAGPUR The Consumer Price Index Number for Working Class (New Series) for Nagpur Centre varied between 363 to 405 during the year under review. average of the Index Numbers for the whole year came to 384 which was 4 times higher than that of base period (1969=100). The following table gives the monthly Consumer Price Index (New Scries) during the year 1980. Consumse Price Index Minch and Year 35 CITIL FT 1980 January February March April May June

tember 405

384

Centre for each month of the year, 1980.

A POSTURE

						_				
12 1000	Moath	niz 3	Sar	Ma	14.2 7	n, Supari Obacco	ana Ligat	Jánusme	Clothing, bedding and	Misce- llaneous
					<i>2</i>	3	4	5	6	7
1080										
Janua Februa March June June July Oten ber			ت	7	33 36 36 373 387 389 379 379 374 394	3 5 4	7 7)	197 197 197 197 197 197 200 200 200 200 200 200	439 442 444 452 472 473 475 481 486 490 489 492	313 313 314 315 317 320 323 322 324 328 330 332
		403		378		426	192	2 4	70	321

the Pan, Supari to bacco etc., 3.8 times, the fuel and light 4.3 times, bedding and footwear 4.7 times, the miscellaneous group 3.2 and by about 2 times.

JALGAON

September October November December

The Consumer Price Index Jalgaon Centre Varied betwee average of the index number 4 tin

Series) during the year 1980

nes	hig	her	th	at	of	the	ba	se
		owii						

LABO.U

Year and M

1980	
January	
February	
March	
April	٠
May	
June	
July	
August	

The following table shows for each month of the year 19

Year and Month

January	
February	
March	
April.	
May	
June	
July.	
August	
September	
October	
November	
December	
	Average

The average of the index n the food group by about 4 4 9 times, for housing by about 3.5 times and the miscellanou

PUNE

The Consumer Price Index Number for working class (New Series) for the Pune Centre varied between 345 and 384 during the year under review. The average of the index number for the whole year came to 363 which was about 4 times higher that of the base period (1961 = 100).

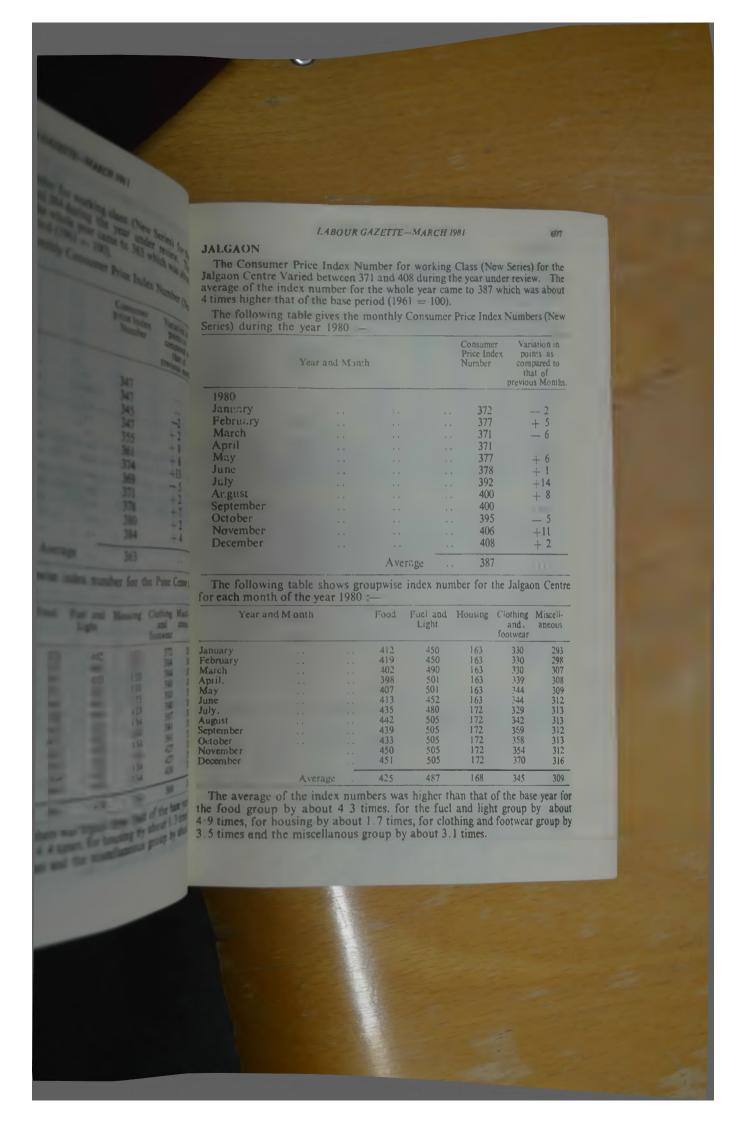
The following table gives the monthly Consumer Price Index Number (No. Series) during the year 1980.

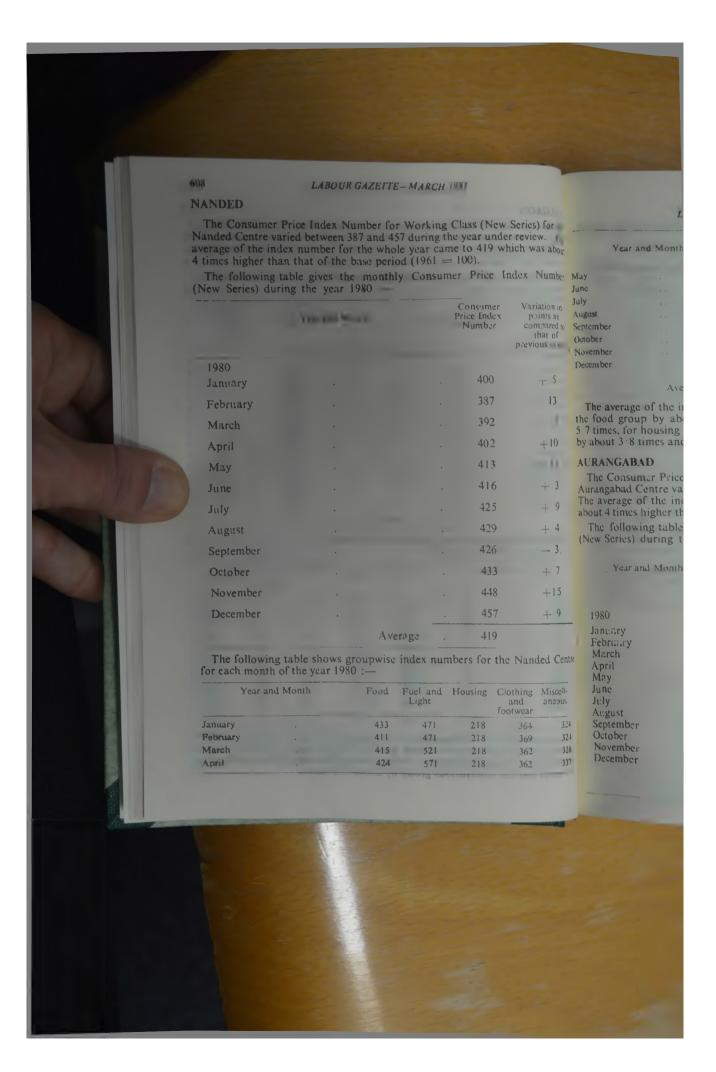
	Year and Mo	onth	Consumer price Index Number	Variation in points as compared to that of previous mont
1980				
January			347	
February			347	
March			345	-2
April			347	+ 2
May			355	+ 8
June			361	+ 6
July			374	+13
August			369	 5
September			371	+ 2
October			378	+ 7
November			380	+ 2
December			384	+ 4
		Average	363	

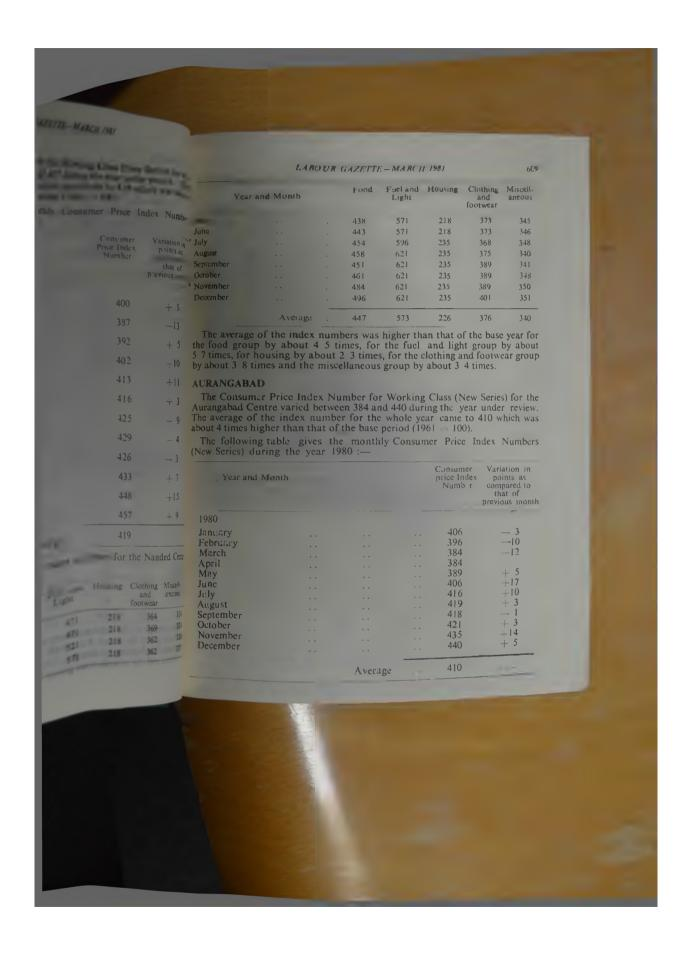
The following table shows groupwise index number for the Pune Centre for each month of the year 1980 :-

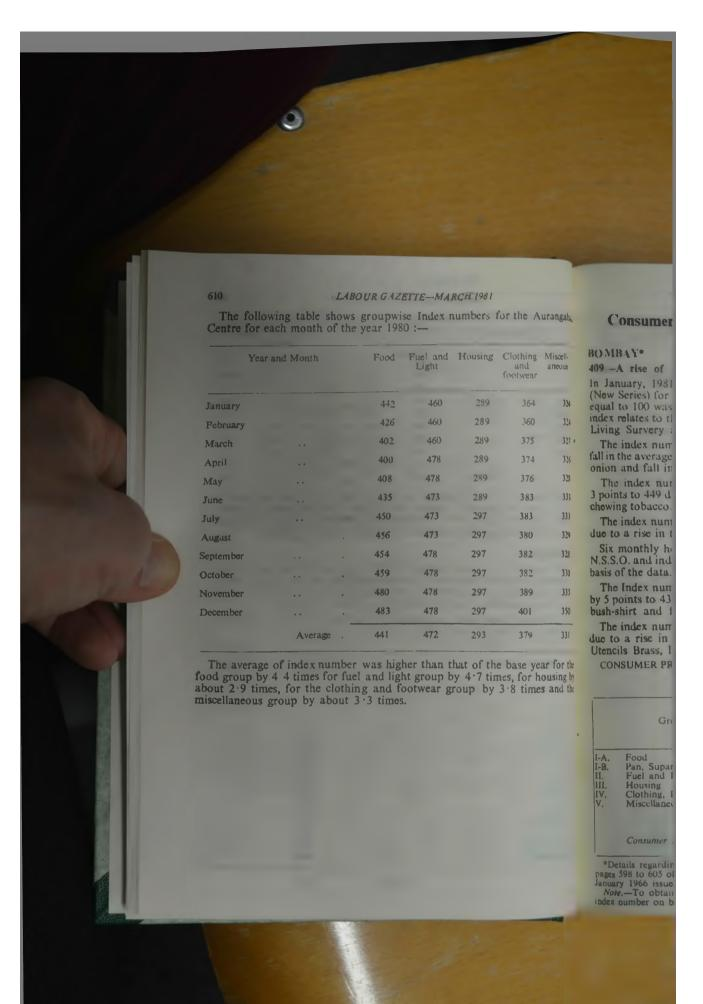
Year an	d Month	Food	Fuel and Light	Housing	Clothing and footwear	Miscellaneous
January		 379	442	133	372	285
February		 377	443	133	384	
March		 372	443	133	384	287
April.		 375	443	133	390	287
May		387	443	133	390	289
June		399	443	133	390	289
July		422	439	134	387	290
August		412	432	134	391	292
September		417	432	134	391	292
October		423	432	134	427	293
November		424	432	134	427	298
December		428	432	134	438	305
	Average	401	438	134	398	291

The average of the index numbers was higher than that of the base year for the Food 4 times, fuel and light 4.4 times, for housing by about 1.3 times, for the clothing and footwear 4 times and the miscellaneous group by about 2.9









Consumer Price Index Numbers for Working Class for January 1981

BOMBAY*

409-A rise of 1 point.

In January, 1981, the Consumer Price Index Number for Working Class (New Series) for the Bombay Centre with base January to December 1960 equal to 100 was 409 being higher than that in the preceding month. The index relates to the standard of life ascertained during the year 1958-79 Family Living Survery at the Bombay Centre.

The index number for the food group decreased by 1 point to 439 due to a fall in the average prices of arhardal, gramdal, moongdal, urid-dal, eggs, chillies, onion and fall in the index number of sub-group of vgetables and fruits.

The index number for the pan, supari, tobacco etc., group increased by 3 points to 449 due to a rise in the average prices of pan leaf, supari, katha and chewing tobacco.

The index number for the fuel and light group increased by 16 points to 499 due to a rise in the average prices of fire-wood, kerosene oil and charcoal.

Six monthly house rent survey ending December 1980 was conducted by N.S.S.O. and index was compiled by Labour Commissioner Office on the basis of the data. The house rent index remained steady at 158.

The Index number for the clothing, bedding and footwear group increased by 5 points to 434 due to a rise in the average prices of saree, mulmul, markin bush-shirt and full pant.

The index number for the miscellaneus group increased by 2 points to 333, due to a rise in the average prices of hair oil, barber charges, durrie, trunk Utencils Brass, laundry charges and tailoring charges.

CONSUMER PRICE INDEX NUMBERS FOR WORKING CLASS (NEW SERIES) FOR BOMBAY CITY.

(Average price for the calendar year 1960 = 100)

	Comm	Weight proportional to the total	Group Index Numbe		
	Group	expenditure.	Dec. 1980	Jan. 1981	
I-A. I-B. II. III. IV. V.	Food Pan, Supari, Tobacco, etc. Fuel and Light Housing Clothing, Bedding and Foot-wear Miscellaneous	57 1 4·9 5·0 4·6 9·4 19·0	440 446 483 158 429 331	439 449 499 158 434 333	
	Total	100.0	408	409	
	Consumer Price Index Number .	• • • •			

*Details regarding the scope and method of compilation of the index will be found on pages 598 to 605 of December 1965 issue of Labour Gazette, For Erratta (see) page 867 of January 1966 issue

January 1966 issue.

Note.—To obtain the equivalent old index number on base 1933-34=100, the general index number on base 1960=100 should be multiplied by the linking factor viz., 4.44.

that of the base park
by 4.7 nmes, for boss
and features group by 3.8 nms u

471

2 10 10 10 10 10

289

289

297

297

297

297

297

297

293

382

389

40]

473

		Weight	Price r	per unit of c	quantity	Index N	lumber
Articles	Unit of Quantity	propor- tional to total ex- penditure	Year ended December 1960	Dec. 1980	Jan. 1981	Dec. 1980	Jan. 1981
1	2	3.2	4	5	6	7	8
I.A.Food		STE TO THE PERSON OF THE PERSO	Rs. P.	Rs. P.	Rs. P.	10-	1
(a) Cereals and Cereal Products—	1	2 2 8	5 4 5		4 - 1		-
(1) Rice (2) Wheat (3) Jowar (4) Bajra (5) Bread (6) Grinding charges	1 1	59.23 25.05 9.42 3.22 0.92 2.16	0.70 0.41 0.53 0.55 0.12 0.09	2.00 1.46 2.11 2.15 0.44 0.57	2.06 1.46 2.12 2.14 0.45 0.57	286 356 398 391 367 633	294 356 400 389 375 633
Sub-group Index I-A(u)	8 5 8 8	r size in	SILLIS SI		To the	326	331
(b) Pulses and pulse products-	1000	THE STATE OF	85 15		2,2 0	8000	8
(1) Arhar Dal (2) Gram Dal (3) Moong Dal (4) Masur Dal (5) Urid Dal	kg.	63.78 12.99 12.21 7.87 3.15	0.78 0.60 0.90 0.78 0.88	5.35 5.82 5.95 5.95 5.07	5.15 5.64 5.92 6.00 5.03	686 970 661 763 576	660 940 658 769 572
Tot: Sub group index 1-A(b)	(I)	100.00	TEO TO	or Survey	The part of the pa	722	702
		100		-			

(c) Olls and Fats Palm Oil (2) Coconut Oil (3) Groundnut Oil (4) Vanaspati (loose)	Total	kg. 500 ml. 500 g.	9.55 71.05 19.40	1.36 1.00 1.75	7.00 10.11 5.36 6.92	7.07 9.82 6.02 7.29	451 395	459
Sub-group Index I-A(c)							440	451
(d) Meat, Fish and Eggs (1) Goat's Meat		500 g.	52.54	1.48	9.00	9.00	608	608
(2) Fish fresh - (i) Bumblows (u) Pamfret		Dozen Each	38.41	0.44 1.23 0.25	3.20) 6.96 }	3.217 7.92 f	647	68

	(c) Oils and Fats					1	1	1	1 1	1	1
Ra 4148—3	(1) Palm Oil (2) Coconut Oil (3) Groundnut Oil (4) Vanaspati (loose)			kg. 500 ml. 500 g.		9.55 71.05 19.40	1.36 1.00 1.75	7.00 10.11 5.36 6.92		451	459
1		Total				100.00					
5	Sub-group Index 1-A(c)								11.00	440	451
1	(d) Meat, Fish and Eggs -										
	(1) Goat's Meat (2) Fish fresh		100	500 g.		52.54	1.48	9.00	9.00	608	608
	(i) Bumblows (ii) Pamfret (3) Fish dry Bombil† (4) Eggs		-1	Dozen Each Dozen	-	38.41 3.97 5.08	0.44 1.23 0.25 1.93	3.20 \ 1.76 7.07	3-21 7-92 1-60 6-86	647 704 366	687 720 355
1		Total	ļ			100.00		00	37		
Si	ub-group Index I-A(d)		1.2							614	630
	e) Milk and Milk Produce	and Name Apple						12.00	10 10		
	1) Milk— (1) Purc (ii) Aarey (2) Curd (3) Ghee			L.	.	86.87 1.31 11.82	1. 15 1. 03 1. 57 7- 50	4.19 \\ 3.40 \\ 6.65 \\ 27.23	4.20 3.40 6.62 27.81	347 424 363	348 423 371
		Total				100.00	712				
S	ub-group Index I-A(e)-		İ				200- 64	m 1	101	350	251

*Edible oil distributed through Fair Prior Shops has been taken into consideration with due weight while working out the price relative of oils (Excluding Vanaspati).

		BOMBAY CEN	Weight	Price p	er unit of qua	intity	index N	mber ,		
	Articles	Unit of quantity	proportional to Total expenditure	Year ended December 1960	Dec. 1980	Jan. 1981	Dec. 1980	Jan. 1981		
	(f) Conditments and Spices - (1) Salt (2) Turmeric (3) Chillies (dry) (4) Chillies (green) (5) Onion (6) Garlic (7) Coconut	kg. 500 g. ,, Each (500 g.)	5.40 5.40 28.42 6.83 19.42 4.67 12.95	Rs. 0. 13 0. 72 1. 35 0. 41 0. 15 0. 60 0. 33	Rs. ⁴ P; 0.58 3.57 4.17 1.52 0.61 2.00 2.09	Rs. P.J 0.56 3.57 4.15 1.51 0.49 1.98 2.19	446 496 309 371 407 333 633	431 496 307 368 327 330 664		
The state of the s	Other Spices (8) Pepper (9) Jeera (10) Lavang Total	500 g.	16.91	3.69 1180 0.31	12.07 9.47 2.09	12.13 9.50 2.10	427	511. MAKCH		
	(g) Vegetables and Fruits— (1) Potatocs (2) Muli (3) Brinjals (4) Cauliflower (5) Cabbage (6) Tomato Ripe (7) Tomato Raw (8) Pumpkin red (9) Palak (10) Meth	1/2 kg. Judi 1/2 kg.	22.36 2.21 9.34 4.91 6.38 11.06 2.46 1.47 3.44	0.25 0.06 0.26 0.35 0.26 0.38 0.25 0.20 0.06		0.99 0.32 1.06 1.18 0.80 1.38 0.91 0.85 0.35 0.39		396 533 408 337 308 364 425 583 650		
	≥ / (13)	1/2 kg Judi Doz	8.35 5.41 15.97 3.93	0.26 0.06 0.48 2.10 0.48	0 50 0 50 0 00 0 00 1 00 1 00	1.19 0.25 2.13 7.14 2.82	461	417 444 340 588	LABOU	

(11) Tondh (12) Alu Leaves . (13) Banana . (14) Orange . (15) Lemen .	1/2 kg. Judi Doz.	5.41 15.97 3.93	0.26 0.06 0.48 2.10 0.48		1.19 0.25 2.13 7.14 2.82		458 (417 444 340 588
		7					
Total		100.00					
Index Number Sub-Group—		100.00				461	416
(2) Tea Leaf (3) Snacks (Bhajiya) (4) Snacks (Jalebi)	500 g. 50 g. Plate of 8 piece kg. Cup Bottle of 340 m	7.11 34.55 1.1.24	0 - 14 0 - 14 0 - 14 0 - 14	1.21 0.70 13.22 0.38 1.53	2.78 1.21 0.72 12.98 0.38 1.55	- 465 310 636 696 543 1275	463 310 655 683 543 1292
20		100.00			0	561.	526
J-A. Food Group— (a) Cereals and Cereals Products (b) Pulses and Products (c) Oils and Fats (d) Meat, Fish and Eggs (e) Milk and Milk Products (f) Condiments and Spices (g) Vegetables and Fruits		35.29 4.79 5.78 10.62 9.53 6.76 8.24	Harry Parket			326 722 440 614 350 427 461 .525	331 702 451 -630 351 414
Total		100,00	hir a la	10	. 1	1' . •1	
Index Number for Group I-A Food	10	18182	KING CIT		151%	440	439

CONSUMER PRICE INDEX NUMBERS FOR WORKING CLASS (NEW SERIES) FOR HOMBAY CENTILE—contain

		Unit of	Weight propor-		er unit of q	uantity	Index 1	Number
Articles		quantity	total ex- penditure	Year ended December 1960	Dec. 1980	Jan. 1981	Dec. 1980	Jan. 1981
		2	3	4	5	6	7	1
I-B, Pan, Supari, Tobacc	o etc.			Rs. P.	Rs. P.	Rs. P.	j	
(1) Pan (leaf) (2) Pan (finished) (3) Supari (4) Katha (5) Bidi (6) Cigarette (7) Chewing Tobacco		100 leaves Each 500 g. Katta of 25 Pkt. of 10	. 18.55 9.89 19.44 . 3.53 28.80 . 6.54	0.52 0.04 3.42 4.76 0.16 0.14 4.16	2.02 0.26 13.40 38.12 0.70 1.09 8.83	1.98 0.26 13.99 38.33 0.70 1.10 8.95	388 650 392 801 438 779 212	381 650 409 805 438 786 215
	Tot. 1		0.00			18.0		
ub-Group 1-B-Index-		(1 10	100		446	449
I. Fuel and Lighting						-		449
(1) Firewood (2) Kerosene Oil (3) Electricity Charges (4) Charcoal (5) Match box	:	40 kg. Litre Unit 40 kg. Each (50 sticks)	11.51 42.64 9.81 28.30 7.74	3.39 0.28 0.22 7.36 0.05	19.64 1.39 0.48 39.50 0.20	21.60 1.45 0.47 39.90 0.20	579 496 218 537 400	637 518 542 400
	Total		100.00			=		
Fuel and Light Group-11							283	#3010 /

III. Housing— (I) Residential House				100 00		1	1	1	-1
Total				100.00				158 \	158
Group III. Index	-00					1 11	010	158	158
IV. Clothing Bedding and Footw	ear-								
(1) Dhoti Bleached (2) Dhoti Unbleached		Pair	• • • •	10.72	9.97 8.89	27.23	51.28	514	514
(3) Saree Ichalkarnaji (4) Saree Malegaon		Each		28.14	11.74	30.46	37.30	342	350
(5) Shirting Shorrock (6) Shirting Mafatlal	• •	NI		24.87	1.68	2000	7.02 \ 6.57	405	408
(7) Longeloth				5.95	1.60	108	7.68	480	480
(8) Trouser's Cloth (9) Mulmul		11	• •	2.76	1.80	0.023	7.72	431	482

III. Housing—	1	1		1	1	1	150	150
(I) Residential House	-	_	100.00			\	158	158
Total		_	100.00				\	1
Group III. Index							158	158
				1111	0 1			
1V. Clothing Bedding and Footw(1) Dhoti Bleached	ear— . Pair		10.72	9 97	31 23	51.28	514	514
(2) Dhoti Unbleached (3) Saree Ichalkarnaji	Each		28.14	8 89	36.48	37.30	342	350
(4) Saree Malegaon	: Ni		24.87	10.72	7.02	7.02	405	408
(5) Shirting Shorrock (6) Shirting Mafatlal		• •	5.95	1.60	7.66	6.57 5	480	480
(7) Longeloth (8) Trouser's Cloth	. , ,,		2.76	1.50	7.75	7.72	431	429
(9) Mulmul · ·	• ,,	• •	8.54	1 09	5 12	10.36	462	482
(10) Markin	Each	• • }	3.94	5.45	18.75 23.78	18.88	446 436	450 460
(12) Full Pant (13) Vest	, ,,	• •	2.18	1.08	5.62	5,63 84,38	476 512	477 504
(14) Shoes Gents	. Pair	• •	$\begin{bmatrix} 3.10 \\ 6.03 \end{bmatrix}$	6.57	\$5.78 39.66	39.27	604	598
(15) Chappal Ladies	• 99		100.00	2000				
Total	•						429	434
Index Number for Group IV	• 1							
V Miscellaneous—								- 11
(a) Medical Care—	Per Vis	1	19.78	2.58	5.88	5.88	228	228 242
(1) Doctor's Fee (2) Medicine	4 Doses		32.46	0.76	1.84 0.70	1.84 0.70	242 101	101
(3) E. S. I. Premium	+1 -11	7		0.07				
Total	44		100.00				1 107 15	ingert :
Sub-group Index-V(a)							172	172

A Territor

and		1		1		1	_	183	100/
	Total			100.00		1	- /		
(1) Firewood (2) Kerosene Oil (3) Electricity Charges (4) Charcoal (5) Match box			40 kg. Litre Unit 40 kg. Each (50 sticks)	11.51 42.64 9.81 28.30 7.74	3.39 0.28 0.22 7.36 0.05	19.64 1.39 0.48 39.50 0.20	21.60 1.45 0.47 39.90 0.20	579 496 218 537 400	637 518 214 542 400
11. I uel and I ighting		1	40.1	1					

III. Housing—				100.00				158	158
(I) Residential House Total				100.00					
						111		158	158
Group III. Index	77)					9 1			
V. Clothing Bedding and Footwo (1) Dhoti Bleached	ear-	Pair		10.72	9.97	51.23	51.28}	514	51
(2) Dhoti Unbleached (3) Saree Ichalkarnaji		Each		28.14	11.14	36 48	37.30	342	35
(4) Saree Malegaon		N		24.87	2 30.0	7.021	7.02	405	40.
(6) Shirting Mafatlal		>>		5.95	1.65	7.68	7.68	480	486
(7) Longcloth (8) Trouser's Cloth		22		2.76	1,80	10 12 1	7.72	431	42
(9) Mulmul · ·		12		8.54	1 09	8.12	5.44	462	450
(10) Markin ···		Each	.	3.94	4 20 5 43	21.75	18.88	446	460
(11) Bush-Shirt · · · · · · · · · · · · · · · · · · ·		19		3.77	1.78	3.62	5.63	476	477 504
(13) Vest		Pair		3.10	10.75	55.7N 19.66	£4.38 39.27	512 604	598
(14) Shoes Gents (15) Chappal Ladies		8.9		6.03	0.37	33,00	27.21	111	
Total				100.00			-	429	434
Index Number for Group !!	0 0						-	429	437
V. Miscellaneous—							44		
(a) Medical Cari Doctor's Fee (2) Medicine		Per Visit 4 Doses		11.55	2.58 0.76 0.69	5.88 1.84 0.70	5.88 1.84 0.70	228 242 101	228 242 101
(3) E. S. 1. Premium			-	100 00				t.	
l otal			-	100.00		-	-	172	172

LABOUR GAZETTE-MARCH 1981

CONSUMER PRICE INDEX NUMBER FOR WORKING CLASS (NEW SERIES) FOR BOMBAY CENTRE—contd.

		Weigh propor-		er unit of q	uantity	Index N	lumber
Articles	Unit of quantity	tional to Total expenditum	Year ended December	Dec. 1980	Jan. (1981	Dec. 1980 (Jan 1981
	2	3	4	5	6	- 57'	8
(b) Education Recreation and amuscinent—			Rs. P.	Rs. P.	Rs. P.		
(1) School Fee (2) School Book (3) Stationary— (i) Exercise Book	Per Student Each	22.54 7.64	6.75 2.47	8,00 2,50	8.00 2.50	119 101	119 101
(#) Pencil (4) Newspaper (5) Cinema	Per Copy Adult	4.73 7.64 57.45	0.12 0.12 0.07 0.48	0.57 0.43 0.45 2.25	0.56 \ 0.45 \ 0.45 \ 2.25	417 643 469	421 643 469
Total		100,00					
ub-Group Index V (b)				2 .		1,1	
Transport and Communications -				1	10 m	373	373
1) Railway fare for 80 km. 2) Bus fare	Per passenger	51.13	1.61	3.45	3. 15	214	214
3) Postage	Per Adult	38.60	0.15	0.45	0.45	300	300
Total	Per Card	10.27	0,05	0.15	0.15	300	300
ub-group Index		100.00			-		
aroup muex		1000			1	256	256

(d) Personal Care and H (1) Hair Oil (2) Barber Charges (3) Toilet Soap (4) Tooth Powder (5) Blade (6) Umbrella	ffect—	Bottle (114 ml.) Per head Cake Small Bottle No. 3 Pkt. of 5 Each	26. 92 44. 23 14. 91 7. 21 0. 96 5. 77	1.36 0.94 0.44 0.50 0.27 5.55	6.68 3.26 1.89 1.43 0.58 25.70	6.77 3.32 1.89 1.44 0.58 25.70	491 430 215 463	498 353 430 · 288 215 463
	Total		100.00					
Sub-group Index 1961 -			1			- -	399	404
(e) Others (1) Dutrie (2) Trupk		Each	2.66	4,93	23.66	24.22	480	491

Transport and Corner to be

SOLAPUR

435-A rise of 13 points.

In January 1981, the Consumer Price Index Number for Working Um (1960 Series) for Solapur Centre with base January to December equal to 100 was 435 being 13 points higher than that in the preceding month. The index relates to the standard of life ascertained during the year 1958-59 family living survey at Solapur City.

The index number for the food group increased by 14 points to 462 due to a rise in the average prices of rice, jowar, groundnut oil, palm oil, vanaspat and ghee.

The index number for the Pan, supari, tobacco etc. group increased by 31 points to 402 due to a rise in the average prices of pan leaf, supari, bidi and chewing tobacco.

The index number for the fuel and light group increased by 5 points to 489 due to a rise in the average prices of firewood and kerosene oil.

Six monthly house rent index, compiled by chain method on the basis of the house rent survey conducted by the N.S.S.O. The housing index number increased by 2 points to 219.

The index number for the clothing bedding and footwear group increased by 7 points to 462 due to a rise in the average prices of dhoti, saree, long cloth, trouser cloth and shoes.

The index number for the miscellaneous group increased by 11 points to 343 due to a rise in the average prices of bus fare, hair oil, ornaments and tailoring charges.

CONSUMER PRICE INDEX NUMBERS (NEW SERIES) FOR WORKING CLASS FOR SOLAPUR CITY

(Average prices for the calen far year 1970 = 100)

	Carre	Weight	Group Inde	x Numbers
	Groups	proportional to the total expenditure	Dec. 1980	Jan. 1981
I-A. I-B. II. III. IV. V.	Food Pan, Supari, Tobacco, etc. Fuel and Light Housing Clothing, Bedding and Footwear Miscellaneous	63.0 3.4 7.1 5.2 9.0 12.3	448 371 484 217 455 332	462 402 489 219 462 343
	Total	100.0		
	Consumer Price Index Number		422	435

Details regarding the scope and method of compilation of the index may be seen on pages 607 to 613 December 1965 issue of Labour Gazette. For Errata see page 897 of January 1966 issue.

Note.—For arriving at the equivalent of the old index number 1927-28=100, the new index number should be multiplied by the linking factor of 3.82.

CONSUMER PRICE INDEX NUMBER (NEW SERIES) FOR WORKING CLASS FOR SOLAPUR CENTRE—cond.

		Waisht	Price p	Price per unit of quantity	niny	Index ison
Articles 1	Unit of quantity	propor- tional to Total expenditure	Basic Price 4	Dec. 1980 5	Jan. 1981 6	Dec. 1980
I.A. Food,-			Rs. P.	Rs. P.	Rs. P.	
(a) Cereals and Products—	2	36 96	95 0			

the index may be seen on page Erran see page 897 of January rt 1927-28=100, the new 422 CONSUMER PRICE INDEX NUMBER (NEW SERIES) FOR WORKING CLASS FOR SOLAPUR CENTRE—contd. 495

Ci Cintina Ci Tradiga				Weight	Prior p	er unit of qua	ntity -	Index N	umber
Articles 1		Unit quant		proportional to Total expenditure	Basic Price 4	Dec. 1980	Jan. 1981	Dec. 1980	Jan. 1981
I-A. Food.—					Rs. P.	Rs. P.	Rs. P.		-
(a) Cereals and Products— (1) Rice (2) Wheat (3) Jowar (4) Grinding Charges Total		kg. 3 kg.		26.98 13.53 56.97	0.55 0.41 0.46 0.05	1.68 1.45 1.63 0.30	1.86 1.45 1.37 0.30	305 354 354 6(N)	335 354 407 600
Sub-group Index I-A(a)						1		2.7	
(b) Pulses and Products—								347	386
(1) Arhar dal (2) Gram dal (3) Masur dal Total		kg.	-	76.17 18.22 5.61	0.75 0.56 0.73	5.46 5.50 5.57	4.94 5.15 5.28	728 982 76 3	659 920 723
Sub-group Index 1-4(5)				100.00		i			
(1) Chand Fine— (1) Chroundrut oil		kg.						776	710
(2) Palm oil (3) Vanaspati (loose)		500 g.		98.91	1.94	} 11.65 7.60 7.51	12.83 7.77 7.61	597	658
Sub-group Index 14(e)	1 .			100.00		1000	7.01	404	409
Talm of a dime of the buted the relative of the (excluding vanas)				1				595	655

buted through Fair Price shop has been taken into consideration with due weight while working cut the

CONSUMER PRICE INDEX NUMBER (NEW SERIES) FOR WORKING CLASS FOR SOLAPUR CENTRE—contd. Price per unit of quantity Weight propor-tional to Unit of Basic Jan. 1981 quantity Price expenditure 3 4 5 6 Rs. P. Rs. P. (d) Meat, Fish and Eggs-Rs. p. (1) Goat meat 72.32 23.69 1.50 2.45 0.66 1.46 2.14 16.00 7.00 7.00 7.38 653 1061 479 345 16.00 653 1033 479 354 6.82 7.00 7.58 (3) Fish (fresh) Rahu (4) Fish (dry) Zinga 2.49 Total 100.00 Sub group Index 1.4(d) 739 (e) Milh and Milh Products-(1) Milk 89.79 0.67 3.00 3.00 448 448 6.19 27.08 27.33 437 442 Total 100.00 Sub-group Index 1-A(c) 447 kg. 0.09 0.42 5.51 0.58 2.21 9.12 0.79 0.42 5.50 (2) Turmeric 467 467 3.40 4.98 1.11 496 252 340 760 343 (3) (hillies (green) ... 300 gm. 0.23 0.65 1.20 0.23 Chillies (dry) ... 0.54 235 329. 771 396 59.43 2.14 9.25 0.91 (7) Garlic 330 gms. 7.85 0.24 0.60 0.56 250 233 563 Sub group Index 1-A(f) 374 374 (x) Lexetubles and Iruitsl'inatues 0.46 2.56 Brunjala 557

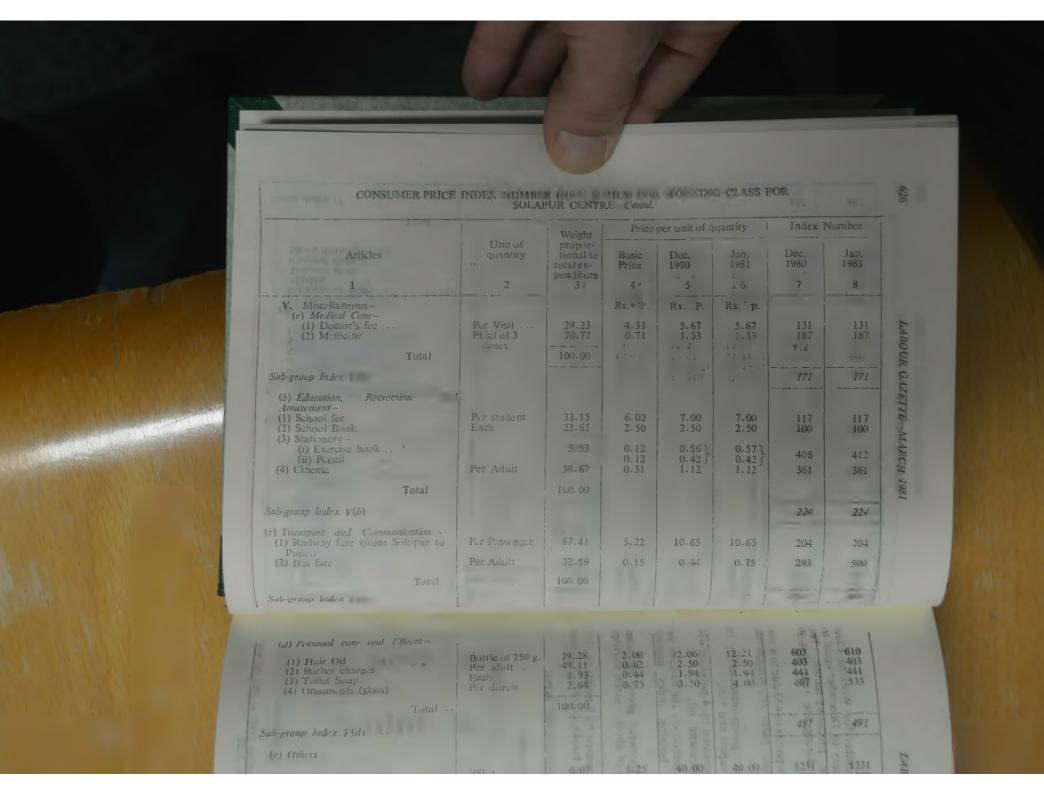
(1) Milk (2) Glue	1.				3.00	27.33	
Total		1 100.0	0				
Sub-group Index 1		-					
(1) Condinents and spices -		1					447
Salt (2) Tumeric (3) Chillies (1,1,1,0) (4) Chillies (1,1,1,0) (5) Tamper (1,1,1,0) (6) Onions	\$8. 300 gm.	\$ 71 3.40 4.98 59.43 .7.59	0.00 1.11 0.23 0.65 1.20	0.4 5.5 0. 2.14	42 30 3.5 0.54 3.21 3.21	12 / 23	167
(7) Garlic (8) Coconut	330 gms Each	THE	0.24 0.27	0.60	0.56	250 567	233 563
Total Sub-group Index I-A(f)		100.00				374	374
(g) Vegetables and Fruits—							
Brinjals Tomato Methi	kg 300 mm	12.93, 15.95 14.22 6.47	0.46 0.11 0.25 0.12		2.56 0.46 0.39 0.22		557 418 156 183
Dodka	. 300 gms 200 gms	11.64 27.15 11.64	0.13 0.09 0.51	• • •	0.45 0.20 1.71	••••	346 222 335
		(81 (8)					
Total		100.00					
		1 12				344	312
		1 13				730	193
ndex Number for sub-group 4(4)		7 9.0					Pay
(h) Other food —		30					- SMI
(1) Sugar (Crystal) (2) Gur	Dist . 6.50 c	47.53 7.97 21.56	1.16 0.64 0.39	4.63 3.37 1.03	4.62 3.20 1.02	399 527 264	398 500 262
(3) Tea (leaf) (4) Tea (readymade) (5) Snack saltish (Bhajia) (6) Snack sweet (Jalebi)	Cup .	20.74 1.10 1.10	0.07 1.60 2.17	0.74 13.25 11.50	0.72 13.25 11.50	1057 828 530	1029 828 530
Total		100.00	10 mm	mar or for	-	523	514
Sub-group Index I-A(h)	701 Plu 8 K	1	ord-	· · · · · · · · · · · · · · · · · · ·	110000	343	314

443 - - X- P-

SOLAPUR CENTRE " V WORKING CLASS FOR

Articles		Weight propor-	Price —	per unit of	quantity	Index	Number
I-A. Food-	Unit of quantity	tional to total expenditure 3	4	Dec. 1980	Jan. 1981 6	Dec. 1980	Jan, 1981
		13 43	Rs. P.	Rs. P.	Rs. P.		
and Products (c) Oils and Fats (d) and Eggs (d) products and Spices (f) M and Fruits (h) Other Food		48.79 7.28 4.99 6.79 7.37 8.25 4.29 12.24				347 776 595 739 447 374 344 523	386 710 635 733 447 374 312 514
Total		100.00					314
(I) Pan (lac)			74		-	448	462
(2) Pan finished (3) Supari (4) Katha (5) Bidi (6) Cigarette (7) Chowing tobacca	100 leaves Each 300 g. 50 g. Katha of 25 Pkt. of 10	10. 22 6. 07 19. 49 3. 84 37. 06 5. 43 17. 89	0.19 0.04 1.77 0.51 0.19 0.15 0.21	0.59 0.26 5.32 4.04 0.62 1.08 0.60	0.72 0.26 6.16 4.06 0.67 1.08 0.65	311 650 301 792 326 720 286	379 650 348 796 353 720
Total	-	100.00				286	310
			1		-	371	402

/ II. Lucl and Light (1) Firewood	-		1				-	,	
(2) Coal (3) Dang cake (4) Match Box (5) K-rosene () [40 kg. 100 cakes Faich (50 sticks) 500 ml.	13.81	3.57 6.99 0.85 0.05 0.15	17. 47 38. 00 3. 38 0. 15 0. 75	17. 62 38.00 3.38 0.15 0.78	489 544 398 300 500	494 544 398 300 520
Group Ind x 11	lotal			100.00				54	
III. Housing		i						484	489
(1) House rent	Setal		P.M	100 00	- 1			217	219
lude III				100.00				217	2/9



627

(d) Personal care and Effects -						
(1) Hair Oil (2) Barber charges (3) Toilet Soap (4) Ornaments (glass)	Bottle of 250 g. Per adult Each V Per dozen	39,28 49,11 8,93 2,68	2.00 0.62 0.44 0.75	\$2.50 \\\1.94\\\\\\\\\\\\\\\\\\\\\\\\\\\\\\\\\	12.21 √ 1 2.50 1.94 4.00	603 610 403 403 441 441 467 533
Total Sub-group Index $V(d)^{\sim}$ (e) Others—		100.00	va va	ene of	Control (St.)	487 491
(1) Utensils (Copper) (2) Laundry Charges (3) Washing Soap	500 g Per Piece Bar of 12	6.07 9.64 41.64	3.25 0.11 1.31	40.00 0.56 6.16	40.00	1231 509 470 123 123 509 470
(i) Shirt (u) Blouse (5) Durrvie	Each	36.43	0.80 0.70 3.80	3.38 2.50 14.73	3.50 2.62 14.73	390 40
Total		100.00				0 3 8 9 9
Sub-group Index V(e)	C.					488
V. Miscellaneous Group	·					
(a) Medical care (b) Education, Recreation Amusement.	! andi	25.86			111	171 224 2
(c) Transport and Communition. (d) Personal care and Effects	ica-	21.02	2 mg	E SE		233 3 3 3
(e) Others		24.71	THE TANK	日本 二日 日	ST OF	488

30 57 th

NAGPUR*

411-A rise of 7 points.

In January 1981, the Consumer Price Index Number for Working Class (1960 Series) for Nagpur Centre with base January to December equal to 100 was 411 being 7 points higher than that in the preceding month. The relates to the standard of life ascertained during the year 1958-59 family living survey at Nagpur City.

The index number for the food group increased by 6 points to 433 due to a risk in the average prices of rice, wheat, jowar, gramdal, palm oil, gingelli oil linseed oil, groundnut oil, vanaspati and eggs.

The index number for the pan, supari, tobacco etc. group increased by 10 points to 424 due to a rise in the average prices of supari and bidi.

The index number for the fuel and light group increased by 4 points to 44 due to a rise in the average prices of firewood and kerosene oil.

Six monthly house rent index compiled by chain method on the basis of the house rent survey conducted by N.S.S.O. The housing index number increased by 11 points to 211.

The index number for the clothing, bedding and footwear group increased by 5 points to 497 due to a rise in the average prices of dhoti, saree, shirting, long cloth, markin and shoes gents.

The index number for the miscellaneous group increased by 9 points to 34 due to a rise in the average prices of hair oil, exercise books, cinema, bus fare, and rickshaw charges.

CONSUMER PRICE INDEX NUMBER (NEW SERIES) FOR WORKING CLASS FOR NAGPUR CITY

(Average prices for the calendar year 1960 = 100)

Groups	i	Weights proportional	Group Ind	ex Numbers
Groups		to total expenditure	Dec. 1980	Jan. 1981
Food Pan, Supari, Tohacco, etc. Fuel and Light Housing Clothing, Bedding and Footwear Miscellaneous		57.2 3.8 5.7 6.6 10.9 15.8	426 414 440 200 492 332	433 424 444 211 497 341
Total .		100.0	404	411
Consumer Price Index Number				***

*Details regarding the scope and method of compilation of the index may be seen on pages 771 to 779 of January 1968 issue of Labour Gazette.

Note.—For arriving at the equivalent of the old Index Number (1939 = 100), the new Index Number should be multiplied by the linking factor viz. 5-22.

CO SUMER PRICE INDEX NUMBER IN W SENTER FOR WOR IN G C. AM FOR

Ra Wal

3

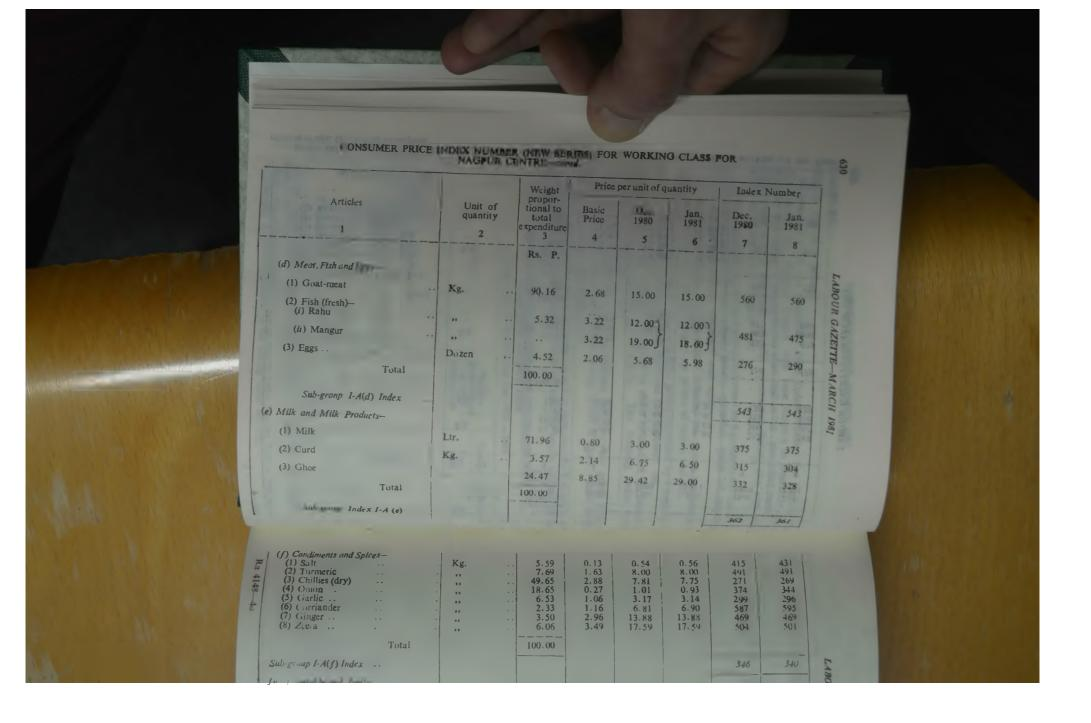
CONSUMER PRICE INDEX NUMBER (NEW SERIES) FOR WORKING CLASS FOR NAGPUR CENTRE—contd

MAMBRO

Articles	Unit of	Weight propor-	Price 'pe	r unit of qu	iantity	Index N	umber
(3) (3)	Quantity 2	tional to total expen- diture.	Basic Price	Dec. 1980	Jan. 1981	Dec. 1980	Jan. 1981
I.A. Food— (a) Cercals and Cercal Products— (1) Rice (2) Wheat (O. S.) (3) Jowar (4) Grinding Pharges	Kg.	53.60 35.69 8.72 1.99	Rs. P. 0.64 0.41 0.41 0.08	1.68 1.56 1.44 0.35	1.84 1.67 1.46 0.35	262 380 351 438	288 407 356 438
Total Sub-group 1-A(a) Index (b) Pulses and Pulse Products— (1) Arhardal (2) Gramdal (3) Moongdal	Kg.	68.17 28.12 3.71	0.71 0.52 0.55	5.20 5.03 4.79	4.78 5.22 4.78	732 967 871	339 673 1004
Total Sub-gruop 1 A(b) Index (c) Oils and fats—		100.00	0.33	4.77	7.70	804	773
(1) Palm Oil (2) Gingelli Oil (3) Groundhut Oil (4) Linseed Oil (5) Vanaspati (loose)	Кд.	4.84 7.91 77. 9.67	2.75 1.92 1.54 1.79	7.007 12.58 11.81 12.18 6.30	7. 60 12. 98 13. 26 13. 20 6. 53	702 352	761 365
Total Sub-group Index		100 00	i			668	723

LABOUR GAZETTE-MARCH 1981

Edible Oil distributed through Fair Price tas been taken into consideration with doe weight while working out the Price relative of oils. (Excluding Vanaspati).



3. 57

2 14

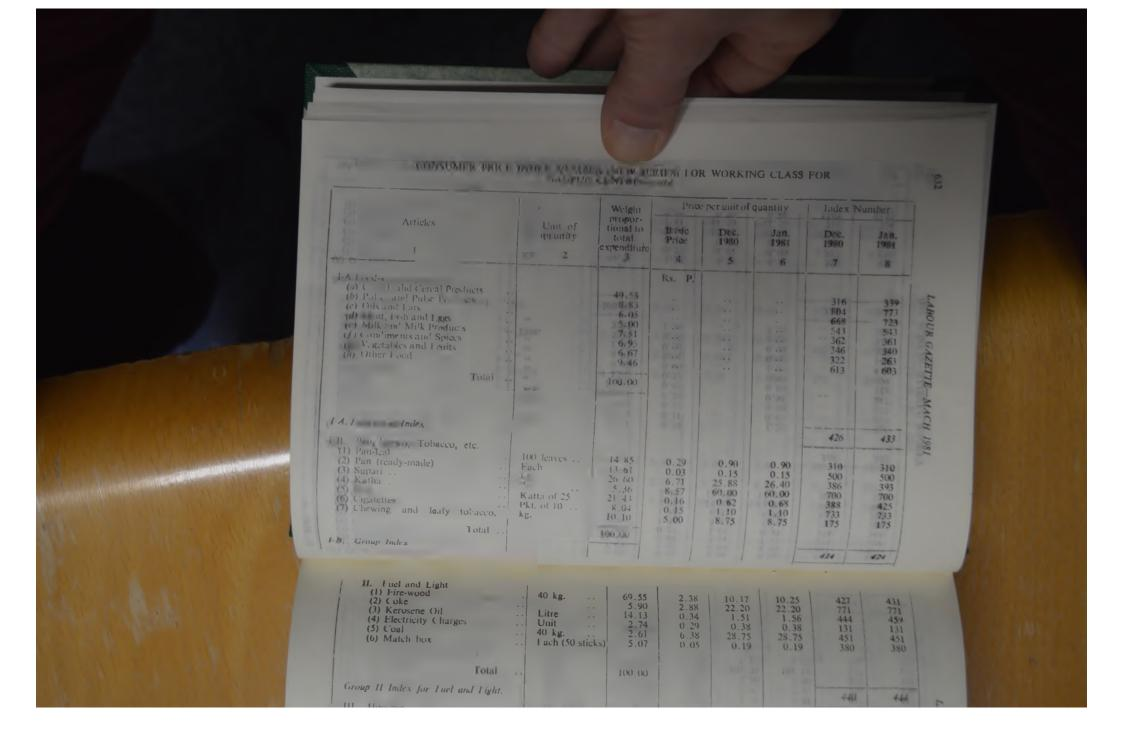
AND THE RESERVE

179 4

(a) ness and here Presbuce

made growings. Bridge's Bridge's

15.00



Index number for e	Total				100.00			-	492	197
Dhoti Emp. Mill Dhoti Model Mill Saree Shirting Emp. Mill Shirting Model Mi Trouser cloth Long cloth Markin Emp. Mill Markin Model Mi Paijama Ganji Shirt Bed sheet Shoes gents Chappal gents Sandle ladies	and Footwear		Pair Each M " " Each Pair " "		9.87 36.48 18.35 3.34 3.06 13.06 1.60 1.25 1.60 2.01 4.17 4.17 1.04	12.10 10.68 8.09 1.21 1.05 1.43 1.14 1.04 1.09 4.25 .1.23 3.75 8.50 16.00 4.96 6.10	59.48 \ 50.54 \ 33.03 \ 6.49 \ 5.77 \ 9.53 \ 7.57 \ 6.91 \ 4.93 \ 13.88 \ 4.44 \ 14.94 \ 30.47 \ 83.95 \ 34.60 \ 33.63	60.51 50.50 33.89 5.82 9.50 7.61 6.96 5.02 13.88 4.44 14.94 30.53 85.15 34.60 33.68	482 408 543 670 664 558 327 361 398 358 525 698 526	48 41 54 66 66 32 36 39 35 698
Group III Index for	Total Housing.	1-			100.00				200	2
II. Housing— Residential House	10	, de			100.00				200	2
Group II Index for F	Total uel and Light.								440	4-
II. Fuel and Light (1) Fire-wood (2) Coke (3) Kerosene Oil (4) Electricity Ch (5) Coal (6) Match box	arges		40 kg. Litre Unit 40 kg. Each (50 s	ticks)	69.55 5.90 14.13 2.74 2.61 5.07	2.38 2.88 0.34 0.29 6.38 0.05	10.17 22.20 1.51 0.38 28.75 0.19	10.25 22.20 1.56 0.38 28.75 0.19	427 771 444 131 451 380	431 771 459 131 451 380

1 A. Frederich and Amber

(1) conty-made)

Pan Supply Tobacco, ste -


CONSUMER PRICE INDEX NUMBER (NEW SERIES) FOR WORKING CLASS FOR NAGPUR CENTRE—contd.

		Weight	Price pe	er unit of qu	antity	Index N	umber
Articles	Unit of quantity	propor- tional to total expenditure	Basic Price	Dec. 1980	Jan. 1981	Dec. 1980	Jan. 1981
4. Miscelluneous			Rs. P.		19 60		
(u) Medical care-					9 40 1		
(1) Doctor's fee (2) Medicine (3) E. S. I. Premium	Per visit Phial of 3 doses	22.98 45.06 31.96	3.00 0.75 0.69	10.00 2.00 0.70	10.00 2.00 0.70	333 267 101	333 267 101
Total		100.00					
Sub-group V(a) Index						229	229
(b) Personal care and effects (1) Hair oil (2) Barber charges (3) Toilet Soap (4) Tooth powder (Medium size) . (5) Ornaments (glass) (6) Watch (7) Face powder (Small)	Bottle . Doses . Each .	. 38.30 . 15.80 . 2.74 . 4.25 . 12.16 . 2.74	1.37 0.50 0.46 0.87 0.75 65.00 1.00	6.18 2.38 1.91 2.92 2.50 101.79 5.52	6.28 2.38 1.91 1.92 2.30 (01.79	451 476 415 336 333 157 552	458 476 415 336 333 157 553
Total		100,00					
Sub-group V(b) Index						WE	800

(c) Education, Recreation and Amusements— (1) School fee (2) School Book (3) Toy (4) Stationery (Ex. book) (5) Cinema Total	Per student Each Mech.(40 pages) Per Adult	23.53 17.65 1.02 1.79 56.01	5.50 2.00 0.24 0.12 0.42	7.00 2.50 1.06 0.28 1.64	7.00 2.50 1.06 0.32 1.68	127 125 441 233 390	127 125 442 267 400
Sub-group I (c) In its				1		-	-
(d) Transport and Communication—			1	A	1	214	214

			31,36					
Total			100.00					
Sub-group V(a) Index								m/ 2
(b) Personal core and affects								
(1) Hade of (2) Horther (3) Lot (4) Torch powder (Medium size) (5) Chromicato (place) (6) Vatch (7) Face powder (Small)	201	Strike 114 cost.	24 01 38 30 15 80 2 74 4 25 12 10 5 74	0 50 0 46 0 87 0 73 65 00 1 00	101 22	101 79 103 33		111
(c) Education, Recreation and Am	1150-		,	,	1	1	1	1
ments— (1) School fee		Per student	23.53	5.50	7.00	7.00	127	127
(2) School Book (3) Toy	-	Each	17.65	2.00	2.50	1.06	441	442 267
(4) Stationery (Ex. book) (5) Cinema		Mech.(40 pages) Per Adult	1.79 56.01	0.12 0.42	0.28	0.32	390	400
Total			100.00					
Sub-group V(c) Index							279	285
(d) Transport and Communication—								
(1) Railway fare of 80 km.		Per Passenger	45.49	1.61	3.45 0.35	3.45 0.45	214	214 300
(2) Bus fare (3) Post card		Per Adult Each	29.19 3.86	0.15	0.15	0.15	300 405	300 608
(4) Rickshaw charges		Per Adult	21.46	0.37	1.50	2.25	403	
Total			100.00					491 -
Sub-group V (d) Index							264	327
Sho-group (a) maca							7 1	33
(e) Others—	1	Dach	5 94	5.50	30.00	30,00	545	545
(1) Cot (2) Trunk /Box		Each	2.05	5.01	40.42 2.50	36.77 2.50	807 833	73 4 833
(3) Earthenware (4) Utensil Aluminium		Kg.	4.79	8.50	30.67	30.67 34.67	361 450	361 450
(5) Utensil Brass (6) Laundry charges		Per piece	9.59	7.71	34.67 0.42	0.42	350 472	3.50 474
(7) Washing Soap		Bar	33 11 31.05	1.30	6.13 5.25	6.16 5.25	506	506
(8) Tailoring Charges Shirt Blouse		Each		0.75	3.125	3.125		300
Lotal			100.00			Triple -	10	
Sub-group to Index							482	481

Pend of same.



AURANGABAD*

447—A rise of 7 points

January 1981, the Consumer Price Index Number for Working Class [New Series] for the Aurangabad Centre with base year January to December 1961 equal to 100 was 447 being 7 points higher than that in the proceeding month. The index relates to the standard of life ascertained during the year 1958-59 family living survey at Aurangabad Centre.

The index number for the food group remained steady at 483.

The index number for the fuel and light group increased by 2 points to 380 due to a rise in the average price of Kerosene only.

Six monthly house rent index was conducted by the office of the Commissioner of Labour, Bombay. Accordingly, the index number for housing increased by 19 points to 316.

The index number for the clothing and footwear group increased by 46 points to 447 due to a rise in the prices of saree, long cloth, coloured poplin bata and flex shoes.

The index number for the miscellaneous group increased by 4 points to 354 due to a rise in the prices of supari, katha, hamam and S. T. fare.

CONSUMER PRICE INDEX NUMBERS FOR WORKING CLASS FOR AURANGABAD CENTRE

(Average prices for the calendar year 1961 = 100)

	Groups	Weight proportional -	Group Index	Number
	Отоиря	to total expenditure	Dec. 1980	Jan. 1981
I. II. III. IV. V.	Food Fuel and Light Housing Clothing and Footwear Miscellaneous	7.50 8.87 9.29	483 478 297 401 350	483 480 316 447 354
	Total _	100.00		
	Consumer Price Index Number		240	447

*Details regarding scope and method of compilation of the index will be found on pages 1130 to 1134 of March 1966 issue of Labour Gazette.

Note.—To obtain the equivalent old index number on base August 1943 to July 1944=100 the new index number on base 1961 = 100 should be multiplied by the linking factor vu. 2.22.

CONSUMER PRICE INDEX NUMBERS FOR WORKING CLASS FOR AURANGABAD CENTRE—contd.

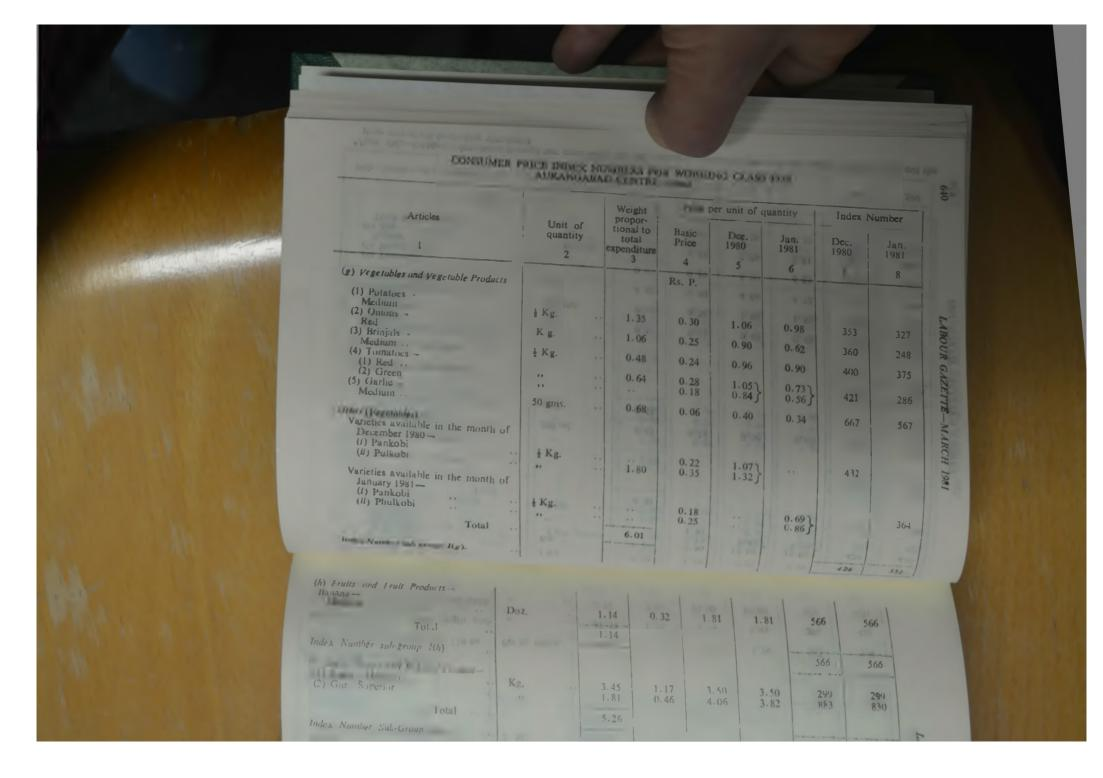
		Weight	Price 1	per unit of qu	antity	Index 1	Number
Articles	Unit of quantity	proportional to Total expenditure	Basic Price	Dec. 1980	Jan. 1981	Dec. 1980	Jan, 1981
1. Food Group - (a) Cereials and Cereial Products - (1) Rice (2) Wheat	Kg.	5.40 10.12 30.33 2.35 48.20	Rs. P. 0.69 0.42 0.38 0.02	1. 67 1. 61 1. 83 0. 10	1.84 1.45 1.80 0.15	7 242 383 482 500	267 345 474 750
(b) Pulses and Pulse Products— (1) Turdal, without husk (2) Gramdal. Katori Moongdal, without husk (4) Masurdal Thick grain Total Index Number sub-group 1(h)	Kg.	3.96 2.05 1.11 0.74 7.86	0.70 0.60 0.71 0.64	5.36 5.44 5.52 5.56	5.50 5.41 5.50 5.79	766 907 777 869	786 902 775 905
(c) Oils and Fats— (2) Karadi Oil Palm Oil (3) Vanaspati Dalda Total Index Number sub-group 1(c)	½ Ltr.	2.00 3.49 0.48	1.07 1.11 1.58	5.25 5.73 6.30 6.28	5. 79 6. 12 6. 77 6. 56	464 397	499

(d) Mutton, Fish and Eggs - (1) Mutton, Goat meat (2) Fish (dry)—			½ Kg.	1.1	4.70	1.26	7.50	7.50	595	595
(2) Fish (dry)— (a) Bombil (b) Zinga (c) Nathmi			Kg.		0 24	2.90 2.13 1.93	12.007	12.007 9.50 F	429	430
	Total				4.94					
Index Number sub-group 1(d)									587	587
(e) Milk and Milk Products Milk - (Butfalo Milk)	Pales 1	· .	200 ml.		6.65	0.16	0.60	0.60	375	375
	Total		THE PERSON NAMED IN		6.65				1	

(1) Mutton, Goat meat (2) Fish (dry)— (a) Bombil (b) Zinga (c) Nathmi Fotal Index Number sub-group I(d) (e) Milk and Milk Products— Milk— (Buffalo Milk) 200 ml.	6.65	2.90 2.13 1.93	12.00	12.00	587	430
(c) Nathmi Fotal Index Number sub-group I(d) (e) Milk and Milk Products— Milk— (Buffalo Milk) 200 ml.				1 68	587	58
Index Number sub-group I(d) (e) Milk and Milk Products— Milk— (Buffalo Milk) 200 ml.					587	58
(e) Milk and Milk Products— Milk— (Buffalo Milk) 200 ml.	6.65				587	58
(e) Milk and Milk Products— Milk— (Buffalo Milk) 200 ml.	6.65					
Milk— (Buffalo Milk) 200 ml.	6.65					
		0.16	0.60	0.60	375	37
Total	6.65					
Index Number sub-group III					375	37
(f) Condiments and Spices—				WW.		
(1) Salt -	0.35	0.11	0.40	0.40	364	36
White (2) Turmerio –	0.31	0.34	1.86	1.86	547	54
Whole (3) Chillies (dry)—	4.62	0.90	4.66	4.72	518	52
Superior quality 2 kg.	0.45	0.49	5.50	6.28	1122	128
(5) Mixed spices—	1.80	0.42	2.76	2.81	657	66
Bojwar 250 gins. (6) Jira Thick Blackish (gray)	0.30	0.69	4.28	4.30	620	62.
Total	7.83				1777	

Total

^{*}Palm Oil:—Edible Oil distributed through fair price shops has been taken into consideration with due weight while working out the price reve of oils (excluding vanaspati).



O) Bed O) Green	1 34		0.64				
Maniema	90 gm	S	0.68	00			0.34
Other in Varieties available in the month in		- /		/	11		
(4) Pulkabi	* Kg.	::/	1.80	0. 22 0 35	1.32		/ 1
Varieties available in the month January 1981—	of AKU.		/ e.o.	0.18 0.28	-	2:57)	/ -
(h) Fruits and Fruit Products Banana— Medium	Doz,	1.14	0.32	1.81	1.81	566	566
Total		1.14				7077	
Index Number sub-group '(h)						566	566
(i) Sugar, Honey and Related Product— (1) Sugar— Medium (2) Gur—Superior	8	3.45 1.81	1.17	3.50 4.06	3.50 3.82	299 883	299 830
Total		5.26	1				
Index Number Sub-Group I(i)						500	482
(j) Beverages Tea leafBrooke Bond (2) Prepared Tea -Chalu Chaha	50 gms. Cup or Ozs.	1.86	0.41	1.00	0.95	244 462	232 462
Total		6.14					
Index Number sub-group l(j)				0 11		396	393
Food Group - (a) Cereals and cereal products (b) Pulses and pulse products (c) Oil and fats (d) Mutton, fish and eggs		48.20 1 7.86 4.94		1 24	11-11	435 814 458 587 375	437 826 493 587 375
(d) Mutton, fish and eggs Mitk and Milk products (f) Condiments and spaces (g) Vegetables and regetable products (h) Fruits and fruit products (i) Sugar, honey and related products.		6.65 7.83 6.01 1.14 5.26	• • • • • • • • • • • • • • • • • • • •			583 424 566 500	351 566 482 393
(j) Beverages		6.14				396	4
Total		100.00	1		1	483	483
Index umber-food Group 1.	VORUS ST. D.	18 8 1 to	merced .	1 to Sale			403 E

...

PAR.

1 65

200

11

CONSUMER PRICE INDEX NUMBERS FOR WORKING CLASS FOR AURANGABAD CENTRE—COMMIT Price per unit of quantity Weight Index Number propor-tional to Articles Unit of Basic Jan. Dec. Dee. 1980 quantity Jan. total Price 1980 1981 1981 expenditure 7 8 II. Fuel and Light-Rs. P. (I) Firewood and chips (i) Mixture 37 kg. 81.82 (11) Babhool 2.87 2.80 (2) Kerosene Ordinary 12.95 1 Litre 12.95 1.55 0.15 462 12-44 462 (3) Match Box Wimco Horse Brand 0.22 Box of 50 sticks 682 250 5.74 705 250 0.15 Total 100.00 Index Number Group II. 478 III. Housing Rent-House rent for selected tenements P. M. 100.00 297 316 Total 100.00 Index Number Group III. W Clothing and Foot-wear 297 316 131 Phot 8.2 mts. length and 119 to 121 cms. width. 8 mts. louth and cms. width. (3) Cloth for trousers 89 to 97 cms. width. Per sq. metre. 6.04 1.07 4.12 3.79 385 354 31.57 1.28 3.79 5.48 296 428 2.51 2.36 10.00 10.00 424 424 (4) Long cloth 89 to 97 cms. width 36.63 1.64 7.53 7.64 466 (5) Coloured fabric 67 to 69 cms. width 18.17 1.86 8.28 8.45 445 454 Total 94.92 Index Number sub-group IV (a). 397 443 (b) Footwear-Shoes-

A Franchis Civeup II.										
Monating										
Mouse rent for adected tenseronts										
Total		P. M.		-			1	1	70	-46
ndex Number Group III.	**			100					2	
IV. Clothing and w					1			/		3746
(1) Dhoti 8.2 mts. length and 110 (2) Cons. width.	9 10	Per sq. me	ol re-			1	/	297	1	
(3) Chesh for time, widelines, length	to moved	=		31.57	1.07	1 3.12	3.70	1 200	1	1
(4) Long sloth 89 to 97 cms. width	h	,,		36.63	1.64	7.53 1	7.65	459 1	466	
(5) Coloured fabric 67 to 69 cms. w		**		18.17	1.86	8.28	8.45	445	454	
Total				94.92						
104.				74.72						
Index Number sub-group IV (a).							2015	397	443	
(b) Footwear—							-			
Shoes—			1				1			
(i) Bata Co.		Per pair		5.08	15.08	76.31	83.85	474	525	1
(u) Flex Co.	1	99	-11	110	19.22	84.95	94.95 \$			1 8
Total				5.08				210		1
							-		-	
dex Number sub-group IV (b).			1					474	525	
V. Clothing and Footwear—contd.										
(a) Clothing				94.92				397	443	
(b) Footwear	-			5.08		- 0	***	474	525	
Total				100.00						
								-		-
dex Number group IV	33							401	447	
'. Misce llane ous→							1			
(a) Pan-supari—		72 11 4			0.60	1 60	1 40	200	296	1
(1) Pan leaf—Madras I		Bundle of 100 leaves	5	3.84	0.50	1.50	1.48	300	290	1
(2) Pan Finished With Masala		Yida		2.19	0.04	0.30	0.30	750	750 356	
(3) Supari— Manglori (4) Katha— Kanpur	- 1	50 gms.	1	4.36	0.41	1.39	1.46	339 458	468	
							100	1 197		
Total	- 0			12.17				1		1
			1				-			-
Index Number sub-group V(a)				1				418	424	1 1

Total

CONSUMER PRICE WORKING CLASS FOR AURANGARAD

	Weight	Price	per unit of q	index Number			
Articles	Unit of quantity	proper- tional to Total expenditure	Basic Price	Dec 1480	Jan.	Dec	Lin.
		3	4	5	0	7	
(b) Tanacco ar Tobreco products -			Rs. P.			1	
(1) B li							
Tetapuri	Bundle of 25	15.38	0.15				
(2) Jurda -	bidies.	15.50	0.15	0.61	0.60	4(1)	400
Hazivazir	Packet of	3.18	2.1.				
	gms.	3.18	0.19	0.54	0.54	384	364
Total		100 000					
		18.56					
Index Number 17(b)							-
Utilities-						3.90	
Utensils Brass-							
Lota (Po ma Market)							
more (a to bild M(SLKCI)	63.	2.55	7.18	45.00	45.00	627	200
Total		2.55					
Index group V(c)							
2,000 V (C)					1		

Badda	(d) ashing Soap— (1) Laundry— Ordinary washing of cotton shirt. (2) Washing Soap— Sunlight	and ironing		Per piece Per Cake	4.86 9.27	0.11	0.35	0.35	318	318
1		Total	0	No. and	14.13	0.04	112	100		7/1
	Index Number Sub-gr	roup V(d)		married A	C 10	1.01	5.12		367	367
1	Medical care—			Tona Tablata	A 67	0.12	0.15	0.15	125	125

Study's National Suphagences \$100


Lane Chara Marken

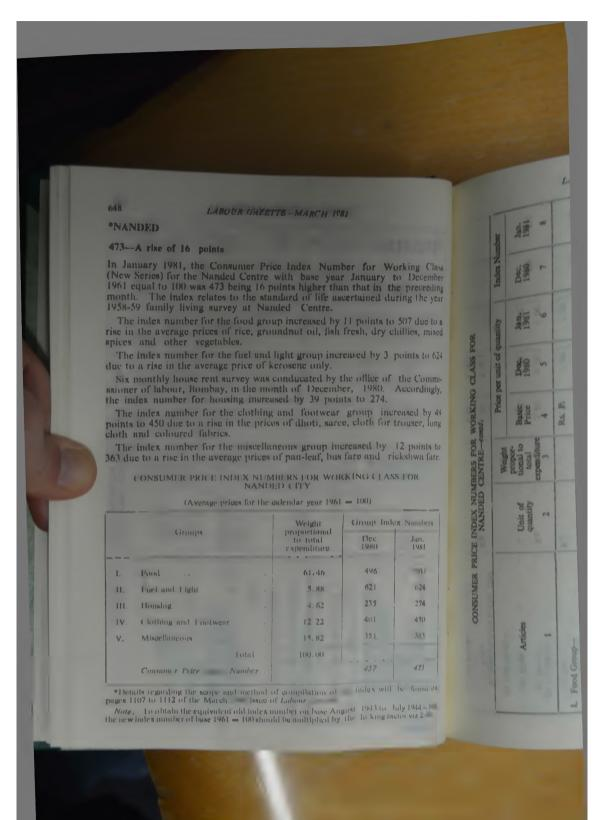
Constitute and Continues

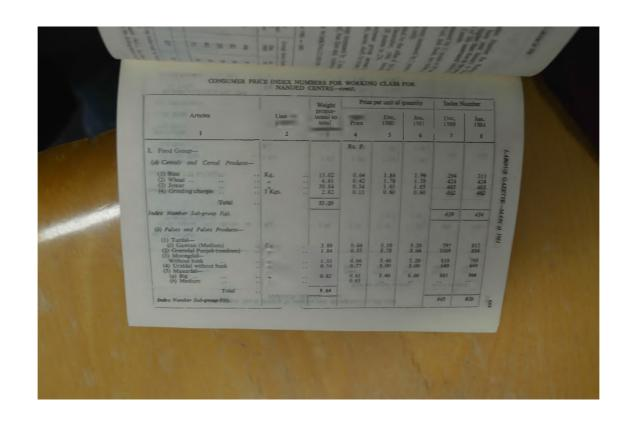
CONSUMER PRICE INDEX NUMBERS FOR WORKING CLASS FOR AURANGABAD CENTRE—

		Weight	Price p	er unit of q	Index Number		
Articles	Unit of quantity	proportional to total expenditure	Basic Price	Dec. 1980	Jan. 1981	Dec 1500	Jan 1981
		3 3			-	- 25	8
(g) Education and Reading— (1) School fees for Std. IX. (2) School Books, Prathamik Ganit, (Govt. Publication).	Per Student per month per Copy.	1.90	3.01 0.62	7.00 1.30	7.00 1.30	233 210	23 21
Total		3.23					
Index Number Sub-group V(g)						223	223
(h) Recreation and Amusement— Cinema Lower class	Full ticket	6.90	0.44	1.43	1.43	325	325
Total		6.90	0.49	1730	1/20	27	
Index Number Sub-group V(h)		4.67	0.12	0.15	0119	325	325
(1) Rail— (2) Rail— (3) Rail— (4) Rail— (5) Rail— (6) Rail— (7) Rail— (8) Rail— (9) Rail— (10) Rail	Eull tiples	6.10	1.04	2.25	2.25	216	21.5
Fare for 50 km. (2) Bus—	Full ticket	6.19	1.04	2.25	2.25	216	216
S. T. fare for 30 miles (3) Postage—	31	5.30	1.50	2.90	4.00	193	267
(1) Post card (2) Money Order	Per card For Rs. 30	1.10	0.05	0.15	0.15	261	261
Total	H .	12.59					
Index Number Sub-group		1	0.11	0.21	-	211	241

-	V. Miscellaneous Group		1 1	1	1		- 1	
E	(a) Pan supari		 12.17			\	418	424
= 1	(b) Tobacco and Tobacco Produc	S.	 18.56			1	380	380
\$	(c) Household utilities		 2.55		1.		627	627
11	(d) Washing Soap		 14.13	2		11	367	367
21	(e) Medical care		 12.28				184	184
	(f) Personal care		 17.59		1		463	464
į	(g) Education and Reading		 3.23	111			223	223
- 1	(h) Recreation and Amusement		 6.90				325	325
	(1) Transport and Communication		 12 50		2.5		211	241







Varieties available in (i) Rahu (ii) Katema	Total	Kg.	 6.23	1.86	7.00 8.00	- 551	4/2	
Index Number Sub-group (e) Milk and Milk Prod		1 230 MW		0.00		567	(27)	

(n) Beef

(ii) Zinga

U) Clout Ment			a Ku.							
			Ka.		5.63	1.00	7.00	2/ 7.0	92/	
(1) Bombit			Ke.	1		0.96	3.00			4/ 4
(3) Fish (fresh)-					0.61	2.46	0.007	9.007		
Vacional available to	Dec. 1980		in			/	4.005	8.00	1 100	1 -
Varieties available in J	an 1001					/				
(i) Rahu	an. 1981.		Kg.			1.86	0	1 000 5	- \	
(ii) Katema	Vie	150	99				A	7.00}	234	12.2
}	Total		**		•••	1.32	- 1	8.00.8		
		**			6.23	1	1		1	1
Index Number Sub-group 1	(d).						1	3/	567	570
() 3/11 13/11 3								-	-	8480
(e) Milk and Milk Produ	cts—						1			1
(1) Milk (Buffalo)	- 10	122	200 ml.		4.54	0.13	0.60	0.60	462	100
(2) Ghee (Buffalo)			⅓ Kg.						402	462
Ú!		**	ā vzŘ.	11.0	0.29	3.01	15.00	15.00	498	498
	Total			-	4 92				400	400
				_	4.83					400
Index Number Sub-group I	(e).								464	464
(f) C !: 15						}				
(f) Condiments and Spice	's—								436	364
(1) Salt white	11	• •	Kg.	4.	0.28	0.12	0.50	0.50	417	417
(2) Turmeric Khandak	i		50 gms.		0.24	0.06				
		••	50 gms.		0.24	0.06	0.50	0.50	833	833
(3) Chillies (dry) (i) Garwarani (fine)			Kg.	4.	4.22	1.30	6.251	g 202		
(ii) Garwarani (med	\			**	7.22		3.1	7.20	463	540
		• •	99	• •	••	1.18	5.25	6.20		
(4) Tamarind, Kadiwa	łi	• •	200 gms.	111	0.77	0.25	2.00	2.00	800	800
(5) Mixed spices, Bojw	/ar		50 gms.		1.61	0.20	1.88	2,00	940	1000
							1.00	2.00	Line	4000
	Total	• •		-	7.12				Turiest 164	NIIDOS.
Index Number Sub-group	(f).							-	618	677
			11						018	0//

CONSUMER PRICE INDEX NUMBERS FOR WORKING CLASS FOR NANDED CENTRE—contd.

1					Weight	Price pe	e unit of qu	antity	Index Number		
Articles			Unit of quantity		propor- tional to total expenditure	Basic Price	D ec . 1980	Jan. 1981	Dec. 1980	Ben- IMI	
1			2		3	4	5	6	7	8	
(g) Vegetable and Vegeta	ble Products—					Rs. P.					
(1) Potatoes— (1) Big size (1) Small size	••		} Kg.		1	0.30 0.26	1.25	1.15	401	369	
(2) Onions— (i) Red (fi) White	• •		Kg.			0.31	1.207	1.127	435	403	
(3) Brinjals (Kali) (4) Tomatoes—	••		250 gms.		0.50	0.11	0.48	0.40	436	364	
(i) Red (ii) Green			250 gms.	• •		0.21 0.13	0.71 \ 0.48 \	0.421 0.325	354	223	
(5) Garlic Gawathan Other vegetables—		-	50 gms.		0.54	0.05	0.20	0.20	400	400	
Varieties available in 1 Dec. 1980.	the month of										
(i) Gawar phali (ii) Dodka	**		250 gms.	10		0.10 0.15	0.58		498	100	
Varieties available in Jan. 1981.	the month of	f									
(i) Cauli flower (ii) Gawar phali		12	250 gms.			0.08	111	0.48	10	888	
	Total				4.29	1	1	ĵ			
Index Number Sub-group	rois	1				,	1	1	434	512	

(h) Fruit and Fruits I	Products—	1	1 1	1	1	1	100	1
(1) Banana— (i) Big size (ii) Medium (iii) Small	ä	Per Dozen	0.87	0.35 0.29 0.22	1.80 1.50 1.20	1.80 1.50 1.20	526	526
	Total		0.87	135	12.857	10:00	526	526
Index Number Sub-gro	oup I(h).				-			
(i) Sugar, Honey and	l Related Prod	ducts		1 17	3.50	3.50	299	299

683

ndex Number Sub-group	Total	- 4.4	MANDE	00	THE STATE	ant.		200	528	528
	Total				5.62	Large D	ar most of que	talls	Lm	
(ii) Canteen tea			Pl of		THOUSE IN	0.04	0.24	0.24		
(2) Hot drink— (i) Chalu Chaha	10.00		Per Cup		4.49	0.07	0.40}	0.40}	586	58
(ii) Lipton	345	94	,,		:-		1.10	1.105		
(1) Tea leaf— (i) Brooke Bond		7.0	Packet of 50 gms.		1.13	0.35	1.00	1.10	300	30
					4.84		1 003	1.007	10.1	
f) Averages—	100				7.12	12			217	
dex Number Sub-group	110).				4.20	100			365	3
	Total	Y =			4.27				200	
(ii) Gawaran 2nd	quality	- 0	-10	• •	9.00	0.10	0.00		35	
(2) Gur— (i) Gawran 1st qua	ality		200 gms.		0.70	0.10	0.75	0 (11)	700	-
(1) Sugar— (i) D-grade			Kg.		3.57	1.17	3.50	3.50	299	. 2
(i) Sugar, Honey and K	Related Produc	cts						1	130	
ie Number Sub-group								-	-	
	Total	1.7			0.87	1 80		1	526	35
					0.87	0.26			-	
(ii) Medium (iii) Small	-01	**	How		2,52	0.22	1.20	1.20	200	
(1) Banana— (i) Big size		41	Per Dozen		0.87	0.35	1.80	1.50	526	526

1.00.

222)

250 gras.

250 ams.

(ii) Charles of the in the month of the Charles are then in the month of the Charles shows

CONSUMER PRICE INDEX NUMBERS FOR WORKING CLASS FOR NANDED CENTRE—contd.

				Weight	Price p	er unit of qua	entity	Index N	umber
Articles		Unit of quantity		proportional to total expenditure	Basic Price 4	Dec. 1980	Jan. 1981	Dec. 1980	Jan. 1981
I. Food group— (a) Cereals and Cereal Products (b) Pulses and Pulse Products (c) Oils and Fats (d) Mutton, Fish and Eggs (e) Milk and Milk Products (f) Condiments and Spices (g) Vegetable and Vegetable Products. (h) Fruits and Fruit Products (i) Sugar, Honey and Relead Products. (ii) Beverages Total	ted			53.29 8.64 4.84 6.23 4.83 7.12 4.29 0.87 4.27 5.62	::	::		429 845 499 567 464 618 434 526 365 528	434 829 558 570 464 677 512 526 357
Index Number for food group I.								496	507
II. Fuel and Light— (1) Firewood and Chips— (1) Dhawda (old) (11) Gaheri (2) Kerosene— (1) Rock oil white in colour (3) Match Box— (1) Wimco, Horse Brand Total	120	20 kgs. "Per litre Per Box (50 sticks).	• •	80.76 13.99 5.25 100.00	1.66 1.57 0.26 0.06	11.00 \\ 10.00 \frac{f}{f} \\ 1.55 \\ 0.15	11.00) 10.00 f 1.60 0.15 }	650 596 250	650 615 250
Index Number for Group II							-	621	104

	/ III. House Rent— (1) Rent of selected Tenements	 P. M.	100.00	5.47	\		235	274
	Total		100.00					
1	Index Number for Group III.					194	2.35	274
	IV. Clothing and Footwear— (a) Clothing— (1) Dhoti	Per Sa. Metre	11.53	1 08	4 15	4 24	384	393

655

III House Rent— (1) Rent of selected Tenements		P. M.		100.00	5.47			235	274
Total				100.00		0.20	F 15	235	274
Index Number for Group III.						1167	1 107		413
IV. Clothing and Footwear— (a) Clothing— (1) Dhoti (2) Saree (3) Cloth for Trousers (4) Long Cloth (5) Coloured fabrics			e	11.53 19.77 1.58 27.48 31.21	1.08 1.24 2.74 1.44 1.81	4.15 3.82 9.27 5.99 8.26	4.24 3.85 10.52 7.03 9.83	384 308 338 416 456	393 310 384 488 543
Total	3-4			91.57				401	455
(b) Footwear— (1) Shoes— (1) Bata, Janata (ii) Carona Master Junior (2) Chappals— (i) Bata All wear Rubber Sole (ii) Panther Bata (iii) Carona Kolhapur (iv) Carona Bahadur		Per Pair Per Pair	11 1111	3.54	15.02 18.34 4.45 6.18 8.35 8.65	71.95 55.15} 21.95 23.05 26.95 35.60	71.95 55.15 21.95 23.05 26.95 35.60	390 400	39
Total			ŀ	0.45				394	394
ndex Number for sub-group IV(b). IV. Clothing and Footwear—				91.57		-	43	401 394	455 394
(a) Clothing (b) Footwear				100.00	0 0			Index	
Total Index Number for Group V. IV			L			1234 165	EDWA .	401	450

100.00

80.76

13.99 5.25 100 00 16.88)

450

=== /

11=)

1:55

0.26

(ii) Beverages

Indica Number for food group I.

(2) Combants
(2) Combants
(2) Combants
(2) Combants
(2) Combants white in coderus
(2) Code of the coderus
(2) Code of the coderus
(3) Code of the coderus
(4) Code of the coderus
(5) Code of the coderus
(6) Code of the coderus
(7) Code of the code

Tutal.

--

Pero"

and the Burn of the State of th		AND STREET	THE RESERVE	1	27 2.2	1 3 40	7/ " "	2/	
(c) Household Utilities—		1	i	1	1	1 3 35	1 2 200	7 =	
(1) Utensils Brass— Lota, Pune		Kg.		1.90	7.80	40.00	40.00	513	513
(2) Utensils Aluminium Baghi	una	100 gms.	- 0	0.69	0.90	3.00	3.00	333	333
without chhap.			_				1.10	310	
Total	- 0			2.59					
ndex Number for Sub-group V(c).							- (00)	465	46
(d) Washing soap—				1				111	197
(1) Laundry ordinary washing a ironing.	and	Per shirt		3.74	0.12	0.40	0.40	333	33
(2) Washing soap Shama	***	Per cake		6.52	0.25	0.88	0.88	352	35
Total	***		-	10.26			- 4		
ndex Number for Sub-group V(d).							A.	345	34
(e) Medical Care—								101	
(1) Patent Medicine—									
(1) Anacin		2 Tablets	-	9.36	0.13	0.15}	0.15)	-11	
(ii) Aspro			-		0.10	0.15	0.15	170	170
(iii) Zinda Tilasmath		Bottle			0.37	0.90	0.90		
(2) Mixture, Doctor's daily Mixtu	ure.	Per day	-11	5.47	0.62	0.83	0.83	134	134
Total	144			14.83				-	
Index Number for sub-group V(e).			-					156	156

0.00

6.41

. .

9.190

...

2.02

0.41

D. LA

8.00

0.45

-

Streeth or

THE RESIDENCE

Statute of Statement

And the second district of the second

(B) Bospan blengton ...

COLUMN TO SERVICE AND ADDRESS OF THE PERSON NAMED IN COLUMN TWO IS NOT THE PERSON NAMED IN COLUMN TWO IS NAMED IN

Freder Principal for End-group \$525.

(4) Following and Following Principal.

(2) Body Statistics at

CONSUMER PRICE INDEX NUMBERS FOR WORKING CLASS FOR NANDED CENTRE—contd.

			Weight	Price 1	per unit of qu	uantity	Index 1	Number
Articles		Unit of Quantity	proportional to total expenditure	Basic price	Dec. 1980	Jan. 1981	Dec. 1980	Jan. 1981
1		2	3	4	5	6	7	
(f) Personal Care— (1) Hair Oil—				Rs. P.				
(1) Tata Co., Coconut Oil		Small bottle	4.20	1.34	5.50	5.50	410	410
(2) Barber charges— (i) Hair cut with shave (u) Hair cut (iii) Shave	11	Adult .		0.41 0.31 0.14	$ \begin{bmatrix} 2.00 \\ 1.50 \\ 0.70 \end{bmatrix} $	2.00 1.50 0.70	491	491
(3) Toilet soap— (i) Hamam (ii) Lifebuoy (4) Blades—	11	Cake .		0.48 0.48	1.90	1.90	סענ	**
(i) Bharat	77	Packet of 10 blades.	0.07	0.47	2.00	2.007	398	398
(u) 6 morning	***	2 pkts. of 5 blades each.	••	0.54	2.00	2.00	330	3,0
Total	-		13.40					
Index Number for sub-group V(1)							451	451
(g) Education and Reading— (1) School fees for VIII Stand (2) School Books—	ard =	Per student	3.30	2.14	7.00	7.00	327-	327
(i) Marathi Vachan Mala (ii) Subodh Ganit	X 1	Per copy	3.43	0.75 0.69	2.05	2.05	216	216
Total	-		6.73		- 1	,		
Index Number for sub-group				1		_	271	271

(h) Recreation and Amusement— (1) Cinema— Lower Class	Full ticket	6.62	0.30	0.80	0.80	267	267
Total		6.62			E E4		
Index Number for sub-group V(h).				* = =	9 9 9	267	267
(f) Transport and Communications—					The state of	7 7 7	108.30
(1) Rail— (1) Fare for III Class 50 km.	Per Adult Ticket.	7.94	1.04	2.25	2.25	216	216
(ii) Bus—S. T. Bus fare for	20	3,14	1.00	2.15	3.00	215	300

(h) Recreation and Amusement— (1) Cinema— Lower Class	Full ticket	6.62	0.30	0.80	0.80	267	267
Total		6.62	d and	8 8	E 63-	267	267
Index Number for sub-group V(h).		1	- 51	12	3		
(f) Transport and Communications—		100	The state of	7-3	5 5		1
(1) Rail—	Per Adult Ticket.	7.94	1.04	2.25	2.25	216	300
Fare for III Class 50 km.		3.14	1.00	2.15	3.00	215	
(u) Bus—S. T. Bus fare for 20 miles. (2) Postage— (i) Card (ii) M. O. Charges for Rs. 30 (3) Rickshaw Fare for 2 miles	Single Rs. 30 One Passanger	0.57	0.05 0.45 0.22	0.15 1.00 1.00	0.15 1.00 1.50	261 455	261 682
Total		14.94				270	338
Index Number for Sub-group $V(i)$.							141
V. Miscellaneous— (a) Pansupari (b) Tobacco and Tobacco Products (c) Household Utilities (d) Washing soap (e) Medical care (f) Personal care (g) Education and Reading (h) Recreation and Amusement (i) Transport and Communication		13.66 16.97 2.59 10.26 14.83 13.40 6.73 6.62 14.94				429 501 465 345 156 451 271 267 270	441 501 465 345 156 451 271 267 338
Total		100.00		4-12 9	15	351	363
Index Number for Group V.						-	A 4 6

4 0 400

\$100 000000000 \$100 000000

REST IN SQUARESTER

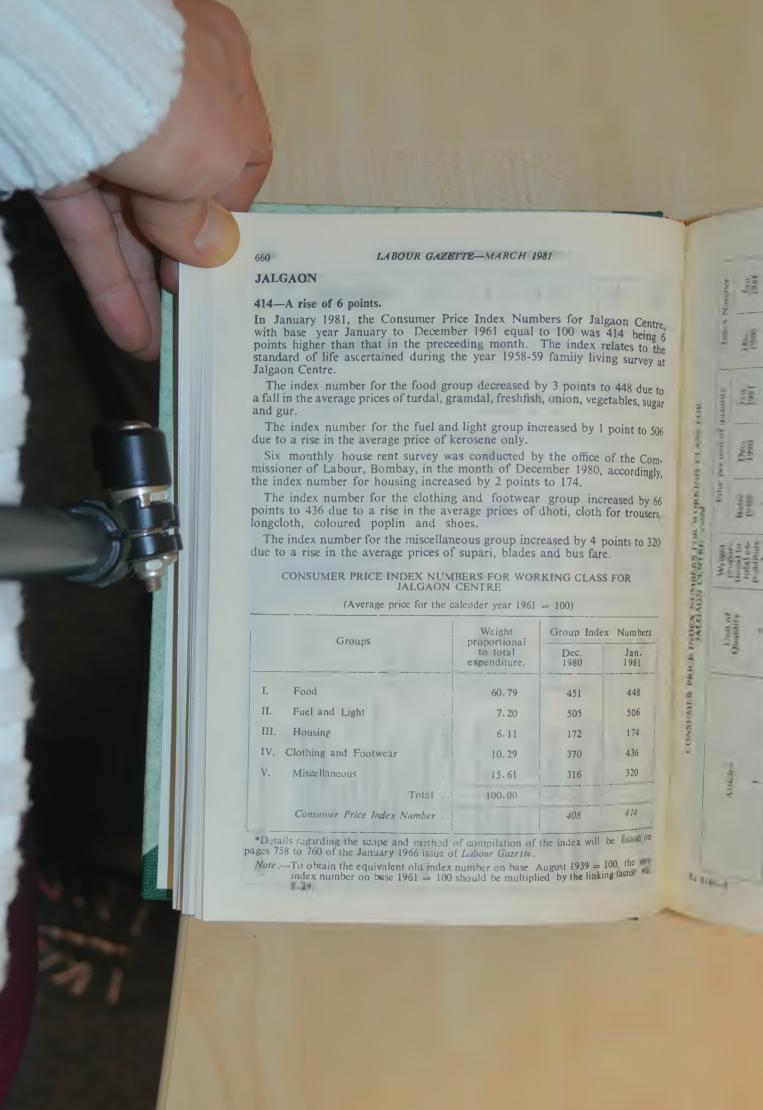
and the finished how the state or wantered

Tennan's

100

ines/

- 24



JALGAON

414—A rise of 6 points.

In January 1981, the Consumer Price Index Numbers for Jalgaon Centre, with base year January to December 1961 equal to 100 was 414 being 6 points higher than that in the preceding month. The index relates to the standard of life ascertained during the year 1958-59 family living survey at Jalgaon Centre.

The index number for the food group decreased by 3 points to 448 due to a fall in the average prices of turdal, gramdal, freshfish, onion, vegetables, sugar and gur.

The index number for the fuel and light group increased by 1 point to 506 due to a rise in the average price of kerosene only.

Six monthly house rent survey was conducted by the office of the Commissioner of Labour, Bombay, in the month of December 1980, accordingly, the index number for housing increased by 2 points to 174.

The index number for the clothing and footwear group increased by 66 points to 436 due to a rise in the average prices of dhoti, cloth for trousers, longcloth, coloured poplin and shoes.

The index number for the miscellaneous group increased by 4 points to 320 due to a rise in the average prices of supari, blades and bus fare.

CONSUMER PRICE INDEX NUMBERS FOR WORKING CLASS FOR JALGAON CENTRE

(Average price for the calender year 1961 = 100)

Groups		Weight proportional	Group Inde	x Numbers
		to total expenditure.	Dec. 1980	Jan. 1981
I. Food		60.79	451	448
II. Fuel and Light		7.20	505	506
III. Housing		6.11	172	174
IV. Clothing and Footwe	ear .	10.29	370	436
V. Miscellaneous		15.61	316	320
	Total	100.00		
Consumer Price Ind	ex Number		408	414

^{*}Details regarding the scope and method of compilation of the index will be found on pages 758 to 760 of the January 1966 issue of Labour Gazette.

COMPUNITR PRICE INDEX SUMMERS TOR WORNING CLASS FOR

Weight

-

ME 4742 P

Note.—To obtain the equivalent old index number on base August 1939 = 100, the new index number on base 1961 = 100 should be multiplied by the linking factor no. 5.29

CONSUMER PRICE INDEX NUMBERS FOR WORKING CLASS FOR JALGAON CENTRE- count

Part No Contract Sup Country of			1 357 : -14	Price	per unit of q	nantity	Index	Number
Articles 1		Unit of Quantity	Weight proportional to total expenditure	Basic price	Dec. 1980	Jan. 1981	Dec. 1980	Jau. 1981
and the second s		manageness assessment as as a section of the section		Rs. P.				
 Food Group— (a) Cereals and Cereal Products— (1) Rice (2) Wheat (3) Jowar (4) Grinding charges —		Kg.	6.72 10.89 21.16	0.63 0.46 0.35	1.67 1.45 1.64 0.45	1.89 1.50 1.60	265 315 469 375	300 320 45
Total			40.71					
Index Number for sub-group I(a)							390	39.
(h) Pulses and Pulse Products— (i) Turdal— (i) Jalna (li) Gawran (Bharwa) (2) Gramdal (3) Moongdal—		29.	3.79	0.73	5.74	5.52	786 9 6 9	756 907
(i) With husk (ii) Without husk.		-	1.35	0.70 0.83	4.90 }	4.92 \ 5.42 \}	675	678
(4) Uriddal (1) With husk (2) Without husk			0.86	0.65	4.00)	4.40 5	573	573
Total	- 9		8.13					,
Index Number for sub-group I(b)							793	763

550

898

211

200

CONSUMER PRICE INDEX NUMBERS FOR WORKING CLASS FOR JALGAON CENTRE—contd.

				Weight	Price pe	er unit of qua	antity	Index N	lumber
Articles		Unit o Quanti		propor- tional to total ex- penditure	Basic price	Dec. 1980	Jan. 1981	Dec. 1980	Jan. 1981
1		2		3	4	5	6	7	8
(202.18)					Rs. P.	Rs. P.	Rs P.		
(c) Oils and Fats— (1) Groundnut oil (2) Vanaspati Dalda (loose)		Kg. ⅓Kg.		7 2) 1.16	2.28 1.99	11.55 6.20	12.77 6.44	507 321	5m 324
Total				8.37					
Index Number for sub-group I(c)							-	480	52:
d) Mutton Fish and Eggs— (1) Mutton—				}			-		
(i) Goat meat (2) Fish (dry)—	11	1/2 kg.		4.38	1.45	7.00	7.00	483	48.
(i) Bombil big (ii) Zinga (3) Fish fresh →		kg.		0.91	2.72 2.70	13.00 T	13.60	e periodical de la constante d	
farietles selected for December 1980							-		
(i) Balm (ii) Shingada (iii) Sandkhol		kg.	- 2		1.35 1.50 1.40	8.00 8.00 8.00	}	531	
arieties selected for January 1981 (i) Shingata		kg.				0.00	10.00		
(ii) Rahu (iii) Balm		N.S.			2.68 2·45 1.56		8.00 8.00 8.00		428
Total				5.29			-		
Index Number for Sub-group I(d)							1-	491	473

9.73

(1) Milk (Buffalo) (2) Ghee		. 1 litre 1/2 kg.	8.42	0.77	2.90 14.00	2.90 14.00
T	otal	. 1	1000			

A STATE OF THE PARTY OF THE PAR	over your	1	To an a second		1	7.72		## ### ###	27		***
The second second	Vistal Acres				3.29	1		/	1	4-	
Milk and Milk			1		1	1	,		. *		
(1) Milk (Buffalo (2) Ghee)		1 litre		8.42	0.77	2.90	2.00	1	1	1
(2) Ghee			1/2 kg.		1.31			2.70	377	377	7
2			1		1.31	3.71	14.00	14.00	377	371	7
M	Total		100000		9.73	11111		1 1 40	1		
					9.13			1			
Index Number for Sub-	Group 1 (e)										
									377	37	7
					4.1				-	-	-
(f) Condiments and Sp	for a	1			0.00	0.10					8
	nes-	1			0 00	0.13		1 11			AB
(1) Salt— (i) White		1			11 (15)	11.11		1 0 1			LABOUR
			kg.		0.29	0.13	0.507	1 0 ==			
(ii) Black			95			990	0.50	0.50	401		07
(2) Turmeric -			**	**	+1+ 1	0.12	0.50	0.50	401	401	77
(1) Sangli (whole)			250 k.g		0.70						GAZETTE
(3) Chillies (dry)				* *	0.30	0.34	1.34	1.34	394	394	17
(i) Asoda			kg.		1.50		15 89	1 9 9 1		334	Z
(4) Corriander			250 g.		4.56	1.65	8.00	8.00	485	485	RC
(5) Mixed spices-			200 g.		0.24	0.31	1.62	1.75			1
(I) Garam Massal						100 11			523	565	MARCH 1981
(ii) Lahoti powde	r	- 1	300	* *	1.86	4.95	14.23	14.23	287	207	
(6) Jeera		• • •	200 g.		e Quine	1.79		11	- 1	287	
	-	• •	250 g.		0.37	0.68	4.00	iii.	Tall I	1301	
A	Total	}		1	7.62	0.00	4.00	4.00	588	588	
Index Number for Sul	D-group (4.6)			- 1	7.04	To me	Int may of	Service I	100		
	L'étonb I (1)			300	State of the last	-		1			

CONSUMER PRICE INDEX NUMBERS FOR WORKING CLASS FOR JALGAON CENTRE—comd.

	Unit of	Weight	Price	per unit of q	uantity	Index N	lum ber
Articles	Quantity 2	proportional to total expenditure	Basic price	Dec. 1980	Jan. 1981	Dec. 1980	Jan 1981
g) Vegetable and Vegetable Products-					6	7	8
(1) Potatues-			Rs. P.	Rs. P.	Rs. P.		
(i) Big (ii) Small (2) Onions—	, sku	1.15	0. 28 0. 24	1.20)	1.20	443	44
(i) Red (ii) White	kg.	0.86	0 27	0.801	1		
(3) Garlie	250 g.		0.27	0.80	0.74	296	27
(4) Other Vegetables	450 g.	0.54	0.20	1.00	1.00	500	50
(i) Cabbage (ii) Dodka	250 g.	2.92	0.0)	0.000			
(ii) Guard	11		0.10	0.287		390	
arieties selected for January 1981_			0.08	0.31		190	
(1) Brinjal (ii) Cabbage		0.09	0.13		0.315		
(iii) Coliflower	19	0.05	0.13		0.35		730
The state		0.09	0.10		0.41		
Total:		5.47					
ndex Number for Sub-groups							
(h) Fruits and trail Products			1			397	24
(i) Banana (i) Big							
(n) Small	Dean	1.61	0.29	1.20)	1 20 5		
P			0.23	1 10	1.25)	110	453
Index Number for Sub-group I(h)		1.61					
for Sub-group I(h)							
The Management and				1		100	455

1.63

7.23

Lotal

Index Number or Sub group 1(i)

(1) Beveruges

0.57

4 08

710

LABOUR GALLIN -MININ

(j) Sugar Honey and related prod (1) Sugar	lucis	1 ,	1 Du					
(2) Gur -	0.0	kg.	2.60	1.23	3.35	5.05	434	411
(i) Kopargaon 1st Quality	300		1.63	0.57	4.08	3.56	716	625
Tot	al		7.23					
Index Number or Sub-group I(i)						1	490	459
(f) Beverages							-1-3	
(1) Tea leaf— (i) Brook Bond flower brand.		Pkt. of 50 g	2.11	0.40	1.00)	1.00)		
(u) Lipton Laojee lable (2) Hot drink—		,,		0.41	1 10	1.10	259	259
prepared tea		Cup of 3 1/2 Dozs.	3.73	0.12	0.70	0.70	583	533
			5.84					
Total	8							
Index Number for Sub group I(1).						1	466	466
1. Food—								
(a) Cereals and Cereal Products			40.71				390	392
(b) Pulses and Pulse Products			8.13				793	763
(c) Oils and Fals			8.37				480	527
(d) Mutton, Fish and Eggs			5.29			. 0	491	473
(e) Milk and Milk products]	* * * *	9.73				377	37.
(f) Condiments and Spices		* * * *	7.62				436	437
(g) Vegetables and Vegetable		0 0 0	5.47	• •	• •	٠	347	349
(h) Fruits and Fruit Products	- 00	0 0 4 0	1.61	0 0			446	455
(1) Sugar, Honey and related products.		0 0 0	7.23				490	459
(j) Beverages	-68	,	5.84		13.1	10	466	466
Total			100.00					
Index Number for all Food Gro	up.					-	451	448

CONSUMER PRICE INDEX NUMBERS FOR WORKING CLASS FOR JALGAON CENTRE -contd.

	Unit of	Weight	Price p	er unit of qu	antity	Index N	lumber
Articles	Quantity	proportional to total expenditure	Basic price	Dec. 1980	Jan. 1981	Dec. 1980	Jan. 1981
English and a second	2	3	4	5	6	7	- 17
II. Fuel and Light— (1) Firewood and chips		9.44	Rs. P.	Rs. P.	Rs. P.		
(i) Khair (ii) Dhawda (iii) Adjat or Mixed (2) Kerosene—	37 kgs	78.50	3.39 3.15 2.71	16.65	16.65	571	571
(3) Electricity charges (4) Match Box— Horse head brand	Per Litre Per unit Box of 50 sticks	11.40 6.28 3.82	0.45 0.50 0.06	1.50 0.42 0.20	1.54 0.42 0.20	333 84 333	342 84
Total		100.00		-	0.120	333	333
	Cap of 1 142	777	0/15	0 30	-	505	506
Total	p.m.	100.00	0391	1:10)	1:10	172	174
dex Number for Group III IV. Clothing and Footwear					-	172	174
(a) Clothing.— (1) Dhoti (2) Saree (3) Cloth to trouser	per sq. met.	17. 82 15 0. 51	1.23 1.24 2.15	3.82 3.71 9.52	4.24 3.62 11.62	200	292 540

32.06 14.36

1.61

7.46

9.74

per eq. met.

Total ..

ndex Number for 100 111	*	100 00	11.40	1 3-0	1	17.	2 / 11	14 /
IV. Common and Posterial	- 1				1	1	1	
Clothing	1				1	172	- 174	-/
Wednesday or woman	niet 	17.82 27-15 0-51	1.23 1.24 2.15	3.82	4.24	311	348 /	
(4) Long eleth							340	-
(5) Coloured poplin	·) per sq. met.	32.06 14.36	2.13	7.46	9.74	463	605	
	Fotal	91.90				15.5	413	
Index Number for sub-group II (b) Footwear.	(a)				+-	371	442	
(1) Shows -				37 901	STEEL STATE			
(i) Bata Co. (ii) Carona Co. (2) Chappals -	per pair	3,53	17, 20 19, 78	75.55 45.95}	75.55 59.75}	342	379	
(i) Rata Co.	**	4.57	6.25	23.05	23.05	369	369	
To	otal	8.10					207	44
Index Number for sub-group IV					-			80
						357	373	CR.
IV. Clothing and Footwear- (1) Clothing	-	91.90						2
(2) Footwear	Ni .	8.10				371 357	442 373	ZE
Te	ntal	100.00	- 1	0 15/1	11 92 }	1150	373	ABOUR GAZETTE
ndex Number for Group IV-					11 -1			
			1	0.334	11 11	370	436	MARCH 1581
V. Miscellaneous (a) Pan Supari-						10	more of remails and remail assess	RO
(1) Panleaf			1	0.21	11 11 11			7
(i) Akda pan	Bundle of 100 leaves	2 01	0.55	1.50	1.50	273	273	185
(2) Pan finished -								
With Masala (3) Supari (Manglori)	Vida 50 g.	5.39 2.81	0.04	0.20 6.12	0.20	500 294	500	
(4) Katha—							317	
(ii) Kanpur (ii) Belgaum	150 g.	0.85	0.73	3.50	3.50	479	479	
To	tal	11.06						
ndex Number for Sub-group V(a			!		_	10.7		
Jan-group Via	1).	1			1	405	411	667

CONSUMER PRICE INDEX NUMBERS FOR WORKING CLASS FOR JALGAON CENTRE-conid.

		Weight	Price	per unit of qua	intity	index N	lumber
Arricles	Unit of quantity	roportional to Total expenditure	Basic Price	Dec. 1980	Jan. 1981	Dec. 1980	Jan. 1981
1	2	3	.4 .	5	6	7	
			Rs. P.			-	
(b) Tobacco and Tobacco Products (1) Budies					11		
(l) Camel brand	Bundle of 25 bidies.	5.80	0.19	0.757	0.75)	20.0	
(ii) Shiledar	Oran 3.		0.19	0.75	0 75	395	195
(2) Jarda—							
(i) Gangaram Brand (ii) Chandrakant Brand	Pkt. of 50 g	3.54	0.24	0.781	0.787	369	369
(") Chandrakan Diang			0.23	0.95	0.95	1	
Fotal		9.34					
Index Number for Sub-group V(b)					_	385	382
(c) Household utilities		,			-	303	20.
(1) Utensits -							
(i) Lota (Pane)	₹ Kg.	5.28	3.55	20.007	20 002		
(ii) Lota (Nashik)				- 8	20.007	572	572
	3 3		3.45	20.00]	20.00		
Total		5.28				1	
Index Number Co. 13							
Index Number for Sub group V(c)					-	772	172

(d) Washing Soap -	Per pieces	2.54	0.10	0.40	0.40	400	400
(a) Ordinary washing and ironings of cotton cloth. (2) Washing soap— (a) 501 Bar Soap (a) B. Dhantak Co.	Bar Cake	7.44	1.40	6.20 1.50	6.20	409	409
(a) B. Dhamak Co.		9.98		711	3 1907	211	100
				3.10.	3.21	407	407
Number for Sub-group V(d)					-		
e) Medical Care— (1) Dr. Vaze's Cough strup (2) Daily maxture	Small bottles . Per day	3.80	1.50 0.58	3.50 0.75	3.50 0.75	233 129	233 129
Total		15.78		}	_		
Index Number for Sub-group V(e).		additional of the same of	1			154	154
f) Personal care—						319	215
(1) Hair Oil - Tata Co.	Small bottle	4.89	1.32	5.90	5.90	447	447
2) Burber charges— (i) Hair cutwith shave (ii) Hair cut	Adult	7.32	0.50 0.40	2.00	2.00	342	342
(ui) Shave (3) Foilet Soap—	99		0.20	0.50	0.50)	747	713
(i) Life Buoy (ii) Hamam cake	Cake	3.02	0.48 0.49	1.90	$1.90 \\ 1.90$	392	392
(4) Blades— (i) Bharat Blade .	Pkt. of 10	0.11	0.44	1.807	1.90	200	221
(n) Six Morning .	Blades. 2 Pkts. of 5		0.57	2.00	2.00	380	391
	blades each						1 1
Total		15.34					
ndex Number for Sub-group $V(f)$					_	385	385

0
2
0

1 1 1	nber	-	
	Jan. 1981		
-	8	-	
	385	-	LAI
	273		108
1	120		UR.
			SOUR GAZETTE
	214	-	25
-		-	777
	328		MA
	328	-	RCH I
	-	1	186
	230	1	
	300		
	261		
	248		

Articles		Weight Propor-	Price	per unit of a	mantity	index 1	Number
1	Unit of Quantity	tional to total ex- penditure 3	Basic price	Dec. 1980	Jan. 1981	Dec. 1980	Jan. 1981
For VIII Std. Total Index Number for Sub-group V(g)	Copy Per student per month.	5.42 3.46 8.88	Rs. P. 0.75 5.00	2.05	2.05	273 120	273
(1) Cinema (Lowest Class)	Adult	6.69	0.32	1.05	1.05	328	328
(i) Soil - M Communication.		11 00	L 50 0 -18	5,50	17 30	328	328
# km. (Full ticket)	er card for Rs. 30	12.48 4.09 1.08	0.98 1.00 0.05 0.45	2.25 2.15 0.15 1.00 }	2.25 3.00 0.15 1.00	230 215 261	230 300 261
4			0 10	0	-	228	248

/ V. Miscellaneous

(a) Pau-Supari

(a) Pan-Supari (b) Tobaco and Tobaco Products (c) Household Utilities (d) Washing Soap Medical Care (f) Personal Care (g) Education and Reading (h) Recreation and Amusement (i) Transport and Communications Total Index Number for Group V	11.06 9.34 5.28 9.98 15.4 15.4 15.4 15.4 15.4 214 214 214 328 328 228 248 10.00
Market Market and Article and	320 B-14418 H 1981

394-A rise of 10 points.

In January 1981, the Consumer Price Index Number for working class (New Series) for Pune centre with base year January to December 1961 equal to 100 was 394 being 10 points higher than that in the preceding month. The index relates to the standard of life ascertained during the year 1958-59 family living survey at Pune Centre.

The index number for the food group increased by 9 points to 437 due to a rise in the average prices of wheat, jowar, groundnut oil, vanaspati, fresh fish dry chillies, turmeric, other vegetables and fruits.

The index number for the fuel and light group increased by 4 points to 436

due to a rise in the average price of kerosene only.

Six monthly house rent survey was conducted by the office of the Commissioner of Labour, Bombay in the month of December 1980. Accordingly the index number for housing increased by 4 points to 138.

The index Number for the clothing and footwear group increased by 17 points to 455 due to a rise in the average prices of saree., cloth for trousers, long cloth, coloured poplin, shoes and chappals.

The index number for the miscellaneous group increased by 10 points to

315 due to a rise in the average prices of supari, washing soap, toilet soap and S.T. Fare.

CONSUMER PRICE INDEX NUMBERS FOR WORKING CLASS FOR PUNE CENTRE

(Average prices for the calendar year 1961 = 100)

Groups		į.	Weight proportional	Group Ind	lex Numbers
Otoups			to total expenditure	Dec. 1980	Jan. 1981
I. Food			55.85	428	437
If. Foel and light			6.89	432	436
Ill Housing			6.65	134	138
IV Clothing and Footwear	• •		10.31	438	455
V. Miscellaneous			20.30	305	315
	Total	1	100.00		
Consumer Price Index	Number			384	394

^{*}Details regarding the scope and method of compilation of the index will be found on pages 1727 to 1730 of the August 1965 issue of Labour Gazette, For Errala thereto, see page 217 of September 1965 issue.

CONVENTE PRICE INDIA SCHIMAL TON MURKINGS LAS TON PUM CERTIFICATION

CONSUMER PRICE INDEX NUMBERS FOR WORKING CLASS FOR PUNE CENTRE

		Weight	Price p	per unlit of qu	antity	Index Nu	mber
Articles	Unit of quantity	propor- tional to total expenditure	Basic Price	Dec. 1980	Jan. 1931	f ec.	Jan. 1931
1	(2)	3	4	5	- 6	7	8
Food Group—			Rs. P.	Rs. P.	Rs. P.		
(a) Cereals and Cereal Products -							
(1) Rice (2) Wheat (3) Jowar (4) Bajri (5) Grinding charges for Cereals	in a second seco	13.81 11.28 8.39 3.08 1.42	0 76 0·53 0·45 0·51 0·14	1 80 1 45 1 88 1 83 0 60	1 94 1·54 2 00 1·92 0·60	237 274 418 359 429	255 291 444 376 429
Total		37.98					
Index Number for Sub group I(a).						305	324
(*** Pulses and Pulse Products— Turdal—Laxmi Chhap or Surti (Fine).	Kş.	3.80	() · 8()	5 ·87	5 · 80	734	725
Gramdal	**	1.81	0.60	5.89	5.80	982	967
Mungdal— Without Husk (Medium),	,,	0.68	0.82	5.92	5.81		709
Total		6.29					
Index Number for Sub-group I(b).						804	793

LABOUR GAZETTE-MARCH 1981

673

CONSUMER PRICE INDEX NUMBERS FOR WORKING CLASS FOR PUNE CENTRE—contd.

					Weight	Price	per unit of qu	antity	Index N	lumber
Articles			Unit of quantity		proportional to Total expenditure	Basic Price	Dec. 1980	Jan. 1980	Dec. 1980	Jan 1981
	-	4	2		3	4	5	6	7	8
(c) Oils and Fats—						Rs. P.	Rs. P.	Rs. P.		-
Groundnut oil Karadai oil. Palm oil	-11	**	Kg. 1/2 Kg. Kg.		3.94	2·32 1·20	11·96 } 6·20 } 7·00 }	13.52	456	53
Vanaspati (Dalda) (L	oose)		1/2 Kg.	5.		1.66	6.62	6.65	399	40
	Total				7.10					
Index Number for	Sub-group I(c)).						-	446	6.1
(d) Mutton, Fish and Es	ggs—							-	440	51
(1) Goat Meat (11) Sheep Meat	0.0	1.	1/2 kg.	-	1	1·51 1·52	8·19 8·19}	8·25 8·25	541	54
Fish (Dry)— (i) Bombil (Big)	••		Kg.	100	1.01	2.60	12.007	12 00		
(ii) Bombil (Small) (iii) Zinga Fresh Fish—	100	**	>> >>	10		2·46 2·57	12 00	12.00	582	
Varieties selected in Dec. 1980.		of						12 00	2002	
(i) Bombay wamb		(7)	hg.	4		1.30	12.00	1		770
(iii) Surmai Varieties selected i Jan. 1981		of	99 99	•		2·63 2·58	16.00	1		
(i) Butter fish (ii) Khawala	**					233		11.20	1	
(III) Surmai	-0	-		- 5		1:17	222	13 30	1	

	. Each	-1	0.57		0.55	0.50	324 1	229
(iv) Hen's Eggs Total		i	5.26					
						-	525	561
Index Number for Sub-group I(d).								
(e) Milk and Milk Products-			10.66	0.15	0.60	0.60	400	400
Milk, buffalo	200 ml.	- 11				31.52	401	400
Ghee, Amul (tinned)	kg.		0.93	7.88	31 61	31-32	401	,00
Total		[-	11.59					
1000-		-				-		
Index Number for Sub-group I(e).			İ			_	400	400
(f) Condiments and Spices—								3
Salt, White (Medium)	Kg.		0.16	0.11	0.50	0.50	455	455
Chillies (Dry), Gawaran (Medium).	250 g.	-1	2.04	0.47	2 · 28	2.40	485	511
Turmeric, Sangli and Akhi (Medium)		0.0	0 15	0.33	2.02	1.99	612	603
Tamarind-Old Chinch No. I	Kg.	183	0.24	1.08	10 00	10 00	926	926
Mixed Spices— Garam Masala	50 0		3.27	0.84	5.00	5 00	595	505
	50 g.	**		0.04	3.00	3 00	393	595
Total			5.86				4.	
Index Number for Sub-group I(f).							567	576

^{*}Palm oil.—Edible oil distributed through fair price shop has been taken into consideration with due weight while working out the price relative of oils (excluding vanaspati).

CONSUMER PRICE INDEX NUMBERS FOR WORKING CLASS FOR PUNE CENTRE—conid.

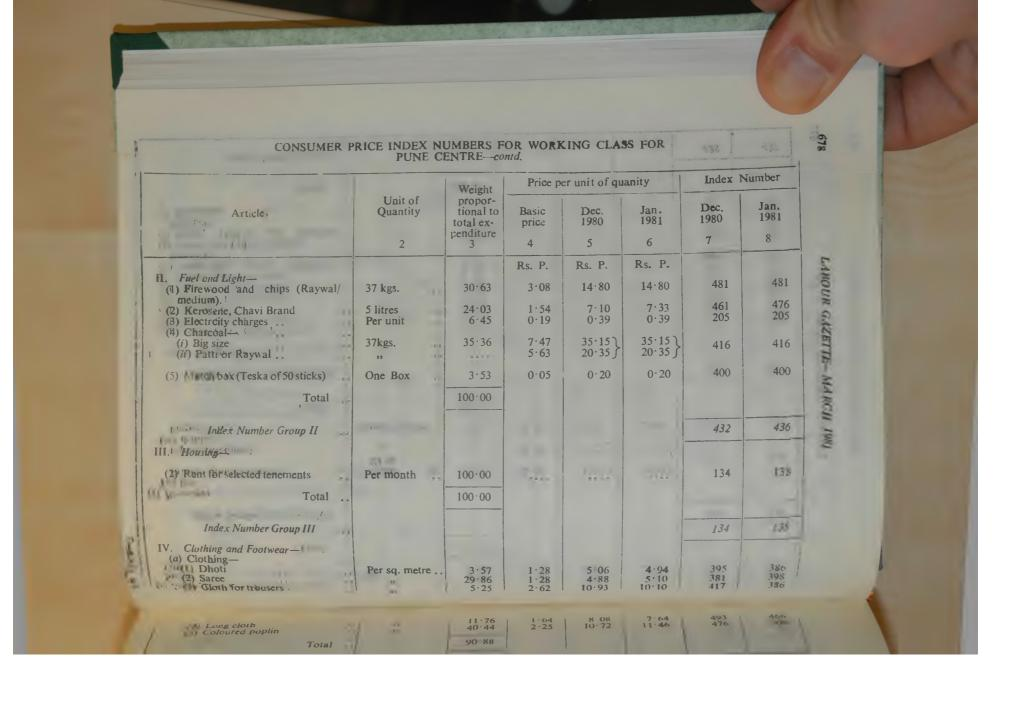
	1			Weight	Price p	er unit of qu	antity	Index	Numbe
Articles		Unit of quantity		propor- tional to total expenditure	Basic Price	Dec. 1980	Jan. 1981	Dec. 1980	Jan, 1981
1		2		3	4	5	6	7	8
(g) Vegetables and Vegetable Produc	15-	THE RESERVE AND ADDRESS OF			Rs. P.	Rs. P.	Rs. P.		
Potatoes— (i) Big Size		125 500		1.07	0.20	1 202			
(ii) Small Size	11	1/2 kg.	- • •	1	0 29 0·23	1.20)	1.127	424	393
Onions—	1-	79	7.0		0.23	1.00	0.925		
(i) Big Size		Kg.		0.92	0.31	1.04)	1.12)		
(ii) Small Size	44	"	1	1	0.24	0.85	0.92	345	37.
Brinjals—Big Size		K %	-	0.56	0.49	2.00	2.25	408	45
Tomatoes Medium Red No. 2		,,		0.77	0.79	2.73	2.74	346	34
Other Vegetables									
Varieties selected for Dec. 1980	1					1		1	
(i) Cabbage	530	Kg.	**	4.42	0.47	2.5071		1	
(ii) Canliflower gawar	1.0	,,	- 1		0.68	2 · 24	-	424	
(iii) Watana Varieties selected for Jan. 1981		,,	51		0.51	2-10]			
(i) Phondi		V.			0.55				
(ii) Watana	• •	Kg.	- 3	1	0.55	10.00	2.30)	1	
(iii) Chewda	100	99	10	1	0·49 0·51		2.26 }		440
(III) Offewda	335	99	• •		0.27		2.25]		
Tota	1			8.54					
Index Number for Sub-group I((g).	2004						200	415
(h) Fruits and Fruit Products—					1				
Banana—								3	
Big Size		Doz.	100	1 · 23	0.49	2.007	2.20)	396	442
Small Size	1.		100		0.39	1.50	1.70	2770 1	442
Tot				1.23			1,00		
Index Number for Sub-group	HOW:						j	FOVE	442

(1) Sugar, Honey and Related Products Sugar Gur

(1) Sugar, Floney and Related Products Sugar	Kg.	6170	1118	6.05	1	200 1	
Gur	15	1-20	0. 58	4-23	5·91 4·16	513 729	501
Total		7:19				1.27	, ,,,
Index Number Sub-group I(i).				1	-	547	536
Beverages—					-		330
Tea leaf— Brooke Bond (Medium)	Package of	3 · 43	0.38	1.25	1.000		
	50 gs.	3 43	0 30	1 43 1	1.25	325	325
Lipton (Medium)	>>		0.39	1.25	1.25	343	343
Prepared Tea	Cup of 3 ½ ozs.	5 · 23	0.06	0.35	0.30	583	500
Total		8.66					
Index Number Sub-group I(j)					-	481	431
Food Sub-groups—					-	701	751
(a) Cereals and Cereal products		37.98				205	224
b) Pulses and pulse products		6.29		• • • •		305 804	324 793
(c) Oils and Fats		7.10				446	513
d) Mutton, Fish and Eggs	• • • •	5.26				525	561
e) Milk and Milk Products		11.59				400	400
Condiments and spices	****	5.86				567	576
g) Vegetables and Vegetable Products.	****	8 • 54	• • • •			408	415
(h) Fruits and Fruits products		1.23				396	442
Sugar, Honey and Related	****	7.49	• • • •			547	536
Products.		,				241	330
j) Beverages	11=	8.66	1000		1111	481	431
Total		100 00					(diam)
Index Number Group I						428	437

1-23

Doz.



(a) Dinate or measure	11	Per sq. metre .	3 57	1:34	.4:99	1 1111 /	134	1 125	1
(4) cloth (5) Colouted poplin	Total	**	90.88	1·64 2·25	8.08	7:64	493 476	466 509	
Index Number Sub-rgoup I	V(a)					_			
(b) Footwear— (1) Shoes—					40-00	10-10	441	455	
(i) Bata Co. (u) Flex Co. (2) Chappals—	P(b)	Per Pair .		17·14 19·30	75·50 72·95}	83·95 72·95	409	434	4
(i) Bata Co. (ii) Flex Co.	Total	23 25	1000000	6·18 8·40	29·65 27·45}	37·90 27·45}	403	420	LABOUR GAZETTE MARCH 1981
Index Number Sub-group IV	Total		9.12		0.50	0.90	128	138	GAZE
V. Clothing and Footwear-							406	453	77%
(2) Foot wear	17		90·88 9 12	0.20	1.10	1.10	441 406	455 453	MAR
	Total		100.00		0.00	11.157			CH
ndex Number Group IV V. Mis c ellaneous— (a) Pan Supari—					0.00	0-00.	438	455	1981
(1) Pan-leaf— (i) Gawran Kachhi (2) Pan Finished—	_	Bundle of 100 leaves	1.08	0.33	1.50	1.50	455	455	
(1) Poona Masala (3) Supari—		Each vida	1.82	0.04	0.25	0.25	625	625	
(i) Manglori		50 gs	1.57	0.45	1.20	1.30	267	289	
	Total		4.47	luies	THE OTHER DESIGNATION OF	manua A	in the second	-	
ndex Number Sub-group V(a).				Belon	1000	-	458	466	

CONSUMER PRICE INDEX NUMBERS FOR WORKIN NUG CLASS FOR FUNE CENTRE—COLUM

Andrea			Weight propor-	Price p	per unit of q	uantity	Index Nu	mber
Articles	Unit of quantity	e	tional to total expenditure	Basic Price	Dec. 1980	Jan. 1981	Dec. 1980	Jan. 1981
(b) Tobacco and Tobacco Products-			111	Rs. P.	Rs. P.	Rs. P.		455
(1) Bidies— (i) Charbhai (ii) Pawar (2) Cigarettes—	Bundle of 25 bidies.		2.56	0·15 0·15	0.60	0.60	400	400
(ii) Pıla Hathi	Pkt. of 10 Cigarettes		1194	0.15	1.10	1.107	640	423
(3) Chewing Tobacco—		2		0.50	1.10	1 105	642	642
(i) Akoli Jarda No 1 (u) Akoli Jarda No. 2 (iii) Satara Jarda	50 g.		1.92	0·37 0·28 0·31	0·60 0·50 0·60	0·60 0·50 0·60	178	178
Total		-	6.42	1.40	37 43 3	27-45/	903	
Index Number Sub-group V(b).		-	4.00		20.611	31 80 [4
Brass— Utilities Utensils			123	13.79	100 30	131	A07	407
(1) Lota	kg.		4.76	7.14	40.00	40.00	560	560
Total			4:76	-		1		
Number U. V(c).			000-000	1 2		-	560	560

4.23

7.37

0-13

0.60

0.60

Per Pege

Per Cake

(2) Washing Soap BB Chhap

LABOUR GAZETTE-MARCH 1981

Number Sub-group FC	Intel	1	*	-	4:76	7-14	40-00	10.00	360	/ 00	0
(1) Laundry charges (Ordina	ary, Was	h-	Per Piece		4.23	0-13	1 - 1				
(2) Washing Soap BB Chhap		-	Per Cake	3	7.37		0.60	0.60	462	462	
•	Total		- Cuno			0.40	1.40	1.55	350	388	1
Index Number Sub-Group V(d)				-	11.60	-					1
						0.43	3	1 22	391	414	1
(e) Medical Care— (1) Patent Medicine—										-	-
(f) Glycodine Terf Vasaka			Bottle of 70	ml.	17.37	1.89	4.057	4 053			1
(b) Apacin (2) Mixture, Daily Mixture.			2 Tablets Per day	-		0.12	0.15	4·05 } 0·15 }	170	170	
The state of the s			rei day	-	1.35	0.57	0.96	0.96	168	168	1
	Total	-		1	18.72						
ndex Number Sub-group V(e)						1	0.923	0.07			1
		-					1	100	170	170	
(f) Personal Care—						0.05	0.403	0-0	-	-	-
(1) Hair Oil Tata Co. etc. (2) Barber charges—		20	Small Bottle		3.37	1.34	5.50	5.50	410	410	-
(a) Haircut with shave			Per Adult		6.52	0.75	2.50	2.501			1
(b) Haircut (c) Shave			>>			0.65	2 00 }	2.00	380	380	
7) Toilet Soap—		***	2			0.20	1.00	1.00		300	-
(a) Luz		64	Cake		2.29	0.49	1.907	1.957	122	1000	
(4) Tooth Powder—		100	"			0.49	1.95	1.95}	393	398	1 3
(a) Bytco (Family size) (b) Bytco (Small size)		64	Bottle		1.98	1.87	6.95	6.957	1000		1 3
(5) Blades—		100	**			0.46	1.75}	6.95	376	376	
(a) Bharat		>=	Packet of 10		0.04	0.43	1.107	1.107	1000		
(b) 6 Morning		10	2 Packets of 5 each.	1	District.	0.60	2.00}	2.00}	295	295	1
			o caca.	-	Olal co			1981	1980		
	Total			1	14.20				100		
der Number Cut		1		1	W. A. L. A.	Price pe	a perior dite	mio.	Juger p	nuper	
dex Number Sub-group V(f)				1		-		1	389	389	0

CONSUMER PRICE INDEX NUMBERS FOR WORKING CLASS FOR PUNE CENTRE—contd.

			Weight	Price p	er unit of qu	Index Number		
Articles 1		Unit of Quantity	proportional to total expenditure	Basic Price	Dec. 1980	Jan. 1981	Dec. 1980	Jan. 1981
(g) Education and Reading—				Rs. P.	Rs. P.	Rs. P.		
(1) School Fees for Std. VIII.(2) School Books—Std. VIII—	*	Per Student Per month	8.86	4.85	5.50	5.50	113	113
(i) Kumar Bharati (ii) Ankaganit (iii) Apali Prithwi		Per Copy " "	2.55	2·42 1·75 1·88	2·50 5·95 2·80	2·50 5·95 } 2·80 }	197	197
(3) News papers— (i) Sakal Daily		99	2.50	0.07	0.407	0 407	607	CO 2
(n) Lok Satta Daily	Total	5.3	13.91	0.07	0.45	0.45	607	607
Index Number Sub-group V(g)					15		218	218
(h) Recreation and Amusemen	nt—			50		_	210	210
Cinema— Lowest Class	• •	Per Adult	6.74	0.52	1.52	1.52	292	292
	Total		6.74					
Index Number Sub-group V (h)				100	1 11	_	292	262

(I) Ruilway—

(i) Transport and Communication-	_	1	- 1							
(1) Railway		1					1	1		
(i) Railway Fare for 50 km.	-6	Per Passen	ger. 6·46	0.98	2.25	2.25		230	230	
(1) P.M.T. Bus fare for 3.22 km.	- 33		11.43	0·10 1·50	0.35	0.40		272	333	
(3) Postage— (1) Single —		Fire Card			2.90 }	4.00	15	4000	1	
O. Charges		for Ms. 23	1.29	0·05 0·45	0.15	0.13		261	261	
To	tal		19.18		370	79.	300	000		TOKE H NUMBER OF STREET
ndex Number Sub-group V (i)	,				1					8
n. Miscellaneous—								257	294	5
					130					100
(a) Pan, Supari (b) Tobacco and Tobacco produc	ts	• • • •	4.47		312			458	466	1
(c) Household Utilities (d) Washing Soap			4 76		291		31	407 560	407 560	1
Medical Care	\		11.60				1	391	414	17.1
(f) Personal Care Education and Reading		• • • •	14.20				14	170 389	170 389	5
(n) Recreation and Amusement			13.91		333		18	218	218	1
(i) Transport and Communication			19.18		1-			292	292 294	796
To	tal		100.00		2	3	14	- 11	13	
To	tal		100.00		3	3	140	- 43	1.9	
ndex Number Group V					1					

THRE STATEMENT SHOWING THE CONSUMER PRICE INDEX NUMBER BOR WORKING CLASS BY GROUPS FOR SEVEN CENTRES OF MANAGEMENTRY () 1.

THE STATEMENT SHOWING THE CONSUMER PRICE INDEX NUMBER FOR WORKING CLASS BY GROUPS FOR SEVEN CENTRES OF MAHARASHTRA STATE FOR THE MONTH OF JANUARY, 1981.

	Centre		Base	Food	Pan Supari, Tobacco cte.	Fuel and Light.	Housing	bedding and	llaneous	Consum Price Index Number Jan. 1981	er Equi- valent Old Index Number	Consumer Price Index Number Dec. 1980	Equiva- lent Old Index Number
	1		2	3	4	5	6	7	8	9	10	11	12
Bombay			1960—100	439	449	499	158	434	333	409	1816	40 8	1812
Solapur		• •	1960100	462	402	489	219	462	34 3	435	1662	422	1612
Nigner	**		1960100	433	424	444	211	497	341	411	2145	404	2109
Peno			1961—100	437		436	138	455	315	394	• •	384	
Jalgaon		• •	1961100	4 48	••	506	174	436	320	414	2190	408	2158
Namdod		• •	1961—100	507		624	274	450	363	473	1159	457	1120
Aurangabad	• •	• •	1961—100	483	• •	480	316	447	354	447	992	440	977

Note.—For arriving at the equivalent old Index number the new Index numbers may be multiplied by the linking factors mentioned against the respective centres as follows:—

BOMBAY: 4.44, SOLAPUR: 3.82, NAGPUR: 5.22, JALGAON: 5.29, NANDED: 2.45, AURANGABAD: 2.22.

The Statistics for the Last 12 Calender months from February 1980 to January 1981 are given in the following table:—

TABLE

Month 1				Base 1960=100 2	*Base 1949=1(h)
February 1980	••	1.	•	369	448
March 1980	• •	• •		373	453
April 1980	• •	• •	• •	 375	456
May 1980	• •	• •	• •	 382	464
June 1980	* *			 386	469
July 1980	• •			 394	479
August 1980	* *		• •	 397	483
September 1980			• •	 402	489
October 1980		• •	• •	 406	493
November 1980	4.4	• •	• •	 411	500
December 1980		• •		 408	496
anuary 1981				 411	500

^{*}Index numbers under this column are derived from the 1950 based index.

(O.C.P.) Ra 4148-8 (727-6-81)

APUR 13.82, NAGPUR 15.22, JALGAON 15.29, NANDED 12.45, AURANGARAD 12.32.

Labour Intelligence

INDUSTRIAL RELATIONS IN MAHARASHTRA REVIEW FOR THE MONTH OF DECEMBER 1980

Industrial Courts, Tribunals and Labour Courts

In all 2,463 applications were received by the Industrial Courts, Tribunals and Labour Court during the month. Their break-up ares as under:—

	No. of applicati received during th Name of the Industrial Court/ under th Tribunal and Labour Court				month	- Total
NO. 1110	unai and Labour Court	_	B.I.R. Act, 1946	I. D. Act, 1947	Other Acts.	- Iolai
1	2		3	4	5	6
I. Industrial C	Court/Tribunals—					
2 Industrial 3 Industrial 4 Industrial 5 Industrial 6 Industrial 7 Industrial 6	Court, Bombay Tribunal, Bombay Court, Nagpur Tribunal, Nagpur Court, Pune Tribunal, Pune Court, Thane Tribunal, Thane		7 .4 .6 	30 1 8	230 22 15 69	237 30 26 1 21 8 69 9
	Total	4.	17	48	336	401
II. Labour Court	's—					
2 Labour Co 3 Labour Co 4 Labour Co 5 Labour Co 6 Labour Co 7 Labour Co 8 Labour Co	ourt, Nagpur ourt, Thane ourt, Kolhapur ourt, Solapur		146 4 17 4 3 5 5 3 27	295 52 81 10 23 8 26 19	196 51 831 31 24 115 29 31	637 107 929 45 50 128 60 53 53
	Total		214	529	1319	2062

WAGE BOARDS-

One references was received by the wage Board for Cottan Textile Industry during the month under review

An analysis of disputes handled by the Conciliation machinery in the State during October 1980 under various Acts is given below

(a) Cause-wise analysis of the cases received during the month : .

Documents.

Act	Issues relating to pay, allowances and Bonus	Employment, leave, hours of work and Miscellaneous oauses	Total
 (1) Industrial Disputes Act, 1947 (2) Bombay Industrial Relations Act, 1946 (3) Bombay Industrial Relations (Extension and Amendment) Act, 1964. 	320 1	367 1	687 2
Total	321	368	689

(b) Result-wise analysis of the cases dealt with during the month

Act	Pending at the begining of the month	No. of cases received during the month	Settled amicably	Ended in failure	With- drawn or not pursued by parties	Closed	Total (4 to 7)	Pending at the end of the month
1	2	3	4	5	6	7	8	9
I. D. Act, 1947 B. I. R. Act, 1946 B. I. R. (Ext. and Amdt.) Act, 1964.	1,991 104 3	687 2	99	193	43 1	526 1	861 4	1,817 102 3
Total	2,098	689	101	193	44	527	865	1,922

LABOUR GLEETE-MAKEH IMI

Industry-wise and District-wise analysis of the cases received during the month under Bombay Industrial Relations Act, 1946 and Bombay Industrial Relations (Extension and Amendment) Act, 1964 are given below

Act	Cotton Textile	Silk Textile	Chemical	Textile Processing	Hoisiery	Banking	Sugar	Misc.	Trans- port	Total
1	2	3	4	5	6	7	8	9	10	11
B. I. R. Act, 1946		2					=)			2

Act	Textile Industry	Paper Industry	Chemical Industry	Press Industry	Ele ctri -	Banking	Engi- neering	Local Bodies	Other Misc.	Total
1	2	3	4	5	6	7	8	9	10	11
B. I. R. (Extension And Amendment) Act, 1964.							- 11		• •	• •

District-wise analysis is given below:

Act	Bombay	Pune	Nagpur	Solapur	Thane	Kolhapur	Ahamad- nagar	Total
1	2	3	4	5	6	7	8	9
B. I. R. Act, 1946	11				1	1		2

Act	Amravati	Nagpur	Wardha	Chanda	Akola	Buldana	Total
B. I. R. (Extension and Amendment) Act, 1964				j			

INDUSTRIAL DISPUTES IN MAHARASHTRA STATE DURING DECEMBER 1980

		November 1 1980	December 1980	December 1979
No. of Disputes	40	31	34	28
No. of Workers involved	100	15,904	5,864	11,550
No. of Man-days lost		42,004	71,563	1,25,386

Industry-wise classification is given below —

Akola

Chanda

	Numbe	er of disputes progress			
Name of the Industry Group	Started before beginning of the month i.e. before Dec. 1980	Started during the month i.e. Dec. 1980	Total	Number of work people involved in all disputes	Aggregate man-days lost in
1	2	3	4	5	6
Textile _	5	3	8	3,163	13,935
Engineering	11	4	15	2,245	50,845
Chemical	1	1	2	100	1281
Miscellaneous	4	5	9	356	5,502
December 1980 Total	. 21	13	34	5,864	71,563
November 1980 Total	18	13	31	15,904	42,004

13 of the disputes arose over questions of "pay, allowances and bon's issues", 13 related to "Retrenchment and grievances about personnel", No dispute on "leave and hours of work" and the remaining 8 were due to other causes.

Out of the 14 disputes that terminated during the course of the month, 8 were settled either entirely or partially in favour of the workers, while 6 disputes in favour of the employers.

The word "Work stoppages" in the official sense means interruption of work and it is bereby used in that sense as virtually synonymous with "Strike In compiling statistics of the industrial disputes, however, disputes in which 10 or more persons are involved are included.

EMPLOYEES' STATE INSURANCE CORPORATION, MAHAR ASHTRA REGION

Press-note showing the progress during the month of January, 1981

The Employees' State Insurance Scheme applies to 34 centres in the State of Maharashtra and provides protection to 16,59,190 workers in the event of employment injury, sickness and maternity. This protection is made available in two ways namely by provision of medical care and cash benefits when needed. During the month of January 1981, 19,563 Insured Persons received Rs. 39,77,108:00 cash benefits due to employment injuries. This includes 5,273 persons who were in receipt of pensions for Permanent Disablement and 1,994 persons who were in receipt of Dependent Benefit as dependence of deceased Insured Persons. During the month, 12,765 accidents were reported as against 12,811 during the preceding month.

Comparatively fewer persons need the employment injury benefits, but a fairly large number need Cash benefit in the event of sickness. During January 1981, 116,082 claims were received and an amount of Rs. 96,81,360·30 was paid out as sickness benefit. During the preceding month, 1,18,530 claims were received and an amount of Rs. 99,50,614·47 was disbursed as sickness benefit.

Some Insured Persons suffering from T.B., Medical, Malignant, other long term diseases etc. require more attention and they are being paid additional benefit called Extended Sickeness benefit. During the month, an amount of Rs. 9,46,997.80 paid towards this benefit.

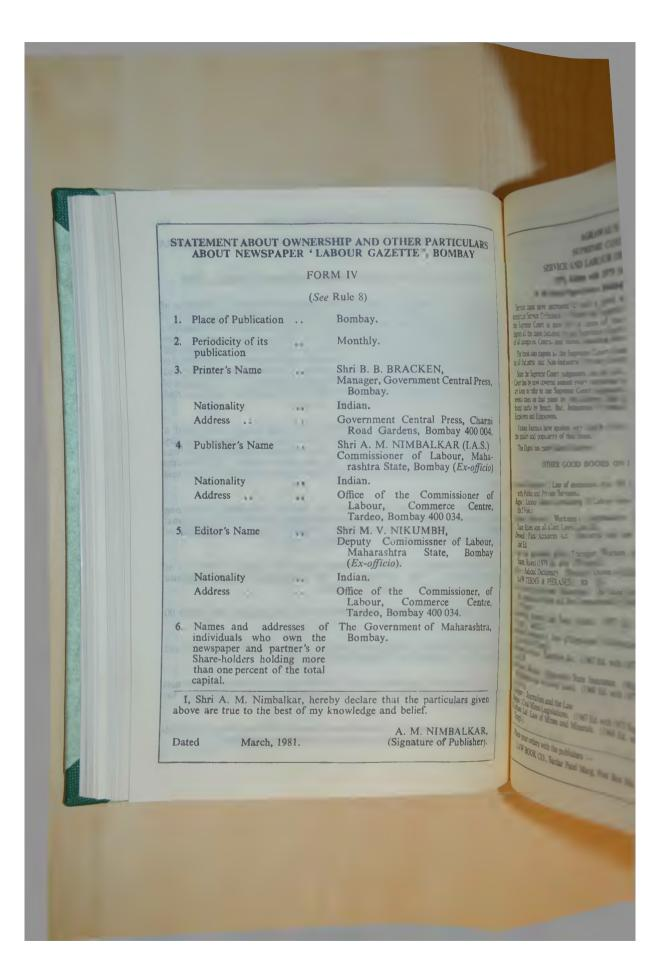
During the month, 415 Insured Women claimed Rs. 6,44,259 · 50 by way of Maternity Benefit. The attedance at the dispensaries as per certificate received was 2,92,444 during the month.

During the month, Funeral Benefit in 202 cases amounting to Rs. 20,200.00 was paid.

During the month, confinement charges in respect of wives of Insured persons amounting to Rs. $98,100\cdot00$ paid.

During the month, an amount of Rs.13,872.00 was paid as enhanced sickness benefit to 99 Insured Persons who had undergone sterilisation operation for family planning.

For recovery of arrears of contribution under the Scheme, Legal proceedings had to be initiated in 23 cases against defaulting employers.



PARTICULARS BOMBAY

SERVICE AND LABOUR DIGEST 1959-79 In 100 Royal Pages-Deluxe Binding-Price Rs. 100.00

(1976 Edition with 1979 Supplement)

AGRAWAL'S SUPREME COURT

Service cases have increased to such a great extent that the Government had to constitute Service Tribunals to relieve the Superior Courts of the arrears. Even then, the Supreme Court is now full of cases of the Government Servants. The book digests all the cases decided by the Supreme Court relating to the Government servant of all categories, Central and States, including Servants of Public Undertakings.

The book also digests all the Supreme Court Cases of Central and State Laws relating to all Industrial and Non-Industrial Private Undertakings.

Since the Supreme Court judgments are the law of the Land and since the Supreme Court has by now covered almost every important point of law therefore, all concerned are keen to refer to one Supreme Court judgment on a point rather than to hunt out several cases on that point by the different High Court's therefore, this book will be found useful by Bench, Bar, Industrial Tribunals, Labour Courts, Labour officers, Employers and Employees.

Various Journals have spoken very highly of this book in their reviews which shows the quality and popularity of this book.

This Digest has many salient features.

OTHER GOOD BOOKS ON LABOUR LAW

		KS. P.
Suranjan Chakravarty; Law of dismissals, etc., 6th Ed. (Dealing with Public and Private Servants).	1980	100.00
Bagga; Labour Manual (containing 70 Labour Acts and Rules). (In 2 Vols.).	1980	140.00
Suranjan Chakravarty; Workmen's Compensation Act. (With State Rules and all allied Laws), 2nd Ed.	1976	60.00
Dwivedi; Fatal Accidents Act. (Industrial and non-Industrial).	1979	25.00
Achar and Renkanna; Motor Transport Workers Act. (With States Rules) (1979 Ed. with 1979 suppl.).	1979	60.00
Aiyer; Judicial Dictionary. (Popularly known as MANUAL OF LAW TERMS & PHRASES). 8th Ed.	1980	120.00
Alfred Avins; Employees' Misconduct. (As cause for discipline and dismissals in India and the Commonwealth) (1968 Ed. with 1978 Suppl.).	1979	60.00
Chaturvedi; Natural and Social Justice. (1975 Ed. with 1979 Suppl.). 2nd Ed.	1979	60.00
Suranjan Chakravarty; Law of Employees' Victimisation. (1966 Ed. with 1978 Suppl.).	1978	40.00
Sethi and Dwivedi: Factories Act. (1967 Ed. with 1977 Suppl.).	1977	40.00
Sethi and Dwivedi; Employees' State Insurance. (With Rules, Regulations and all allied Laws). (1960 Ed. with 1977 Suppl). 2nd Ed.	1977	60 00
Umrigar: Journalists and the Law Bagga; Coal Mines Legislations. (1967 Ed. with 1973 Suppl.). Nathuni Lal: Law of Mines and Minerals. (1966 Ed. with 1979 Suppl.).	1969 1973 1979	12.50 35.00 35.00
oupp.,,		

Place your orders with the publishers :-

LAW BOOK CO., Sardar Patel Marg, Post Box No. 4, Allahabad—1.

n Central Press,

Press, Charni mbay 400 004, KAR (I.A.S.) bour, Mahaay (Ex-officio)

missioner of rce Centre, 034.

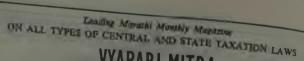
r of Labour, Bombay

nissioner, of Centre,

Aaharashtra.

mlars given

IBALKAR, Publisher).



VYAPARI-MITRA

*Thirty Years of ocaseless service.

*Subscribers over (1 mily one limited if the calmut Maharashira, Karmana a fine Supple of metal information on all tarvities loss formed in Remarks a fine loss to the first state of the Carmana and Subscribers with the far and more than in the Month of the first and more than in the same of the first and industrialists.

Annual Subscriptions:

A inistrative Office

106/99, Parashuram Kuti, Erandawana, PUNE 411 004
Telephone No. 55637, 27200
Editorial Office
3 3, Mangalwar Peth, Pune-11

THOZHIL RANGAM

PUBLISHED MONTHLY THE LABOUR COMMISSIONER

GOVERNMENT OF KERALA

TRIVANDRUM

Assent subscription : Re 5-00

Single Copy: Re. 0-50

